

Gibson Means Peace of Mind

2014
Full Line
Home
Appliances
Catalog

Refrigerators Freezers Laundry Cooking Dishwashers



Gibson®

Table of Contents

Refrigerators	3
Freezers	22
Laundry Products	28
Cooking Products	41
Dishwashers and Disposers	53

Approvals and Certifications

We understand how important approvals are for local governments and ministries. This is the reason that Gibson products have such a wide range of approvals and certifications.











RoHS WEEE SASO IEC CE

TUV CB

CCC AHAM ISO 9001

ISO 9002 ISO 14001

> JISM JSMO

Demko












Refrigerators





'A+' Energy Rating
Frost Free Operation
Electronic Controls and Display
Celsius/Fahrenheit Temperature
Selector

Open Door Alarm High Temperature Alarm Power Failure Alarm

4 Half-Width Sliding Spill Safe Glass Refrigerator Shelves

2 Ultra Humidity-Controlled Crisper Bins with Glass Cover Shelf

Full-Width Snack Drawer

2 Covered Dairy Compartments

2 Extra Large and 2 Large Adjustable Refrigerator Door Bins

4 Cool White LED Transition Lights in the Refrigerator

2 Wire Freezer Baskets with 1 Divider

Basket Tray

Self-Closing Freezer Drawer

1 Cool White LED Transition Light in the Freezer

2 Adjustable Front Rollers

Anti-Tip Design

Vacation Mode

Smooth White Doors and Textured Steel Cabinet

10200 David Taylor Drive Charlotte, NC 28262 U.S.A. www.gibson-intl.com

Design and specifications are subject to change without notice. Specification sheet colors may vary depending on equipment.

Gibson is a registered trademark © Electrolux Home Products, Inc. 2012 G12RF-MSBG30V5LW-A





The Gibson MSBG30V5LW French door style refrigerator with a bottom freezer makes it more convenient than ever to organize your fresh and frozen foods. The extra wide shelves and storage drawer provide abundant space for large platters of food and a variety of snacks.







The Electronic Controls and Display are located on the interior of the left refrigerator door. At the top of the display is the Power On/Off and Default Settings reset button followed by the Celsius/Fahrenheit Temperature Selector. The alarm reset is found in the middle of the display and needs selected after the Open Door, High Temperature or Power Failure Alarms are activated. At the bottom of the display are the digital temperature displays for the refrigerator and freezer sections that can be adjusted precisely in one degree increments.

The Cool White LED Transition Lights in both compartments are easy on the eyes and gradually intensify to illuminating brightness after you open the door.

This model has earned an 'A+' Energy Rating which will save you money as well as save the environment.

The unique 'Peace of Mind' 7-Year Sealed System Warranty is a special guarantee that covers the compressor and all parts of the refrigerator's sealed system.

You can have peace of mind knowing that your food is being preserved in ideal conditions in a Gibson refrigerator.



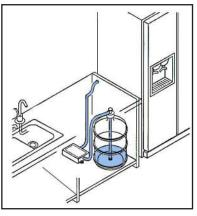
MODEL	MSBG30V5LW
Voltage, Hertz	220-240, 50/60
AHAM Total Capacity (L/cu ft)	788 / 27.8
Fresh Food volume (L/cu ft)	540 / 19.04
Freezer volume (L/cu ft)	248 / 8.76
IEC Total Capacity (L/cu ft)	780 / 27.55
Fresh Food volume (L/cu ft)	485 / 17.13
Freezer volume (L/cu ft)	160 / 5.65
SYSTEM FEATURES	1.00 / 0.00
Euro Energy Rating	A+
Climate Class	T
Energy Usage (kW/yr)	445
Power Cord	IEC 320 - British/Euro
2 Adjustable Front Rollers	Yes
Vacation Mode	Yes
Approvals	CE, RoHS, TUV, GS Mark
Door Color	White Textured Steel
Cabinet Color	Deluxe Smooth White
ELECTRONIC TEMPERATURE CONT	
Centigrade/Fahrenheit Mode Switch	Yes
Power Failure Alarm	Yes
High Temperature Alarm	Yes
Door Ajar Alarm	Yes
Reset Factory Defaults	Yes
Power On/Off	Yes
REFRIGERATOR FEATURES	ies
Refrigerator Shelves	4 Half-Width Sliding SpillSafe
Full Width Snack Drawer	4 пан-width shding spinsare Yes
Crispers with Humidity Control	2
Transition Lighting	4 Cool White LED
Door Shelves	2 Large & 2 Extra-Large Adjustable Bins
Covered Dairy Compartment	2 Large & 2 Extra-Large Adjustable Biris
FREEZER FEATURES	2
Storage Baskets	2 Wire
Basket Dividers	2
Self-Closing Drawer	Yes
Lighting	3 Cool White LED
UNIT DIMENSIONS & WEIGHT	3 COOI WHITE LED
Height - Cabinet (mm/in)	1734 / 68.25
Height - Hinge (mm/in)	1762 / 69.4
Width - Cabinet (mm/in)	905 / 35.6
Depth - Cabinet (mm/in)	724 / 28.5
Depth - Total including door and han	
Net Weight (kg/lb)	158 / 349
	130 / 349
CARTON DIMENSIONS & WEIGHT	1020 / 72
Height (mm/in)	1829 / 72
Width (mm/in)	965 / 38
Depth (mm/in)	902 / 35.5 144 / 345
Gross Weight (kg/lb)	166 / 365
Container Loading (20'/40'/40'HC)	12 / 26 / 26



Quick Connect Hoses
Empty Bottle Automatic Shut-Off
Built-In Check Valve to Prevent
Backflow
Universal Seal Cap
Compact Size for Easy Mounting
Positive Displacement Pump
Lighted Power Switch
6m/20 ft. Discharge Hose







This system can be easily and conveniently installed in a cabinet or under the counter next to the refrigerator.

The revolutionary ClearFlo water dispensing system resolves the concerns about side-by-side refrigerators with ice and water dispensers and top mount refrigerators with ice makers. This compact system is the solution to the problems of water pressure, purity and temperature.

The ClearFlo was designed to pump water from a commercially available 5-gallon water bottle. The system will

deliver the water under pressure to the water inlet of the refrigerator. When the suction wand is inserted into the 5-gallon water bottle, it will activate the float switch on the end of the wand and turn on the pump. This same float switch shuts off the system when the bottle is empty.

Gibson International Company 10200 David Taylor Drive Charlotte, NC 28262 U.S.A. www.gibson-intl.com

Design and specifications are subject to change without notice. Specification sheet colors may vary depending on equipment.

Gibson is a registered trademark © Electrolux Home Products, Inc. 2012 G12RF-BW4001-000A-A

MODEL	BW4001-000A
Voltage, Hertz	230, 50/60
Current - Amps/230V	0.25 max
Maximum Flow (L/min / gal/min)	3.8 / 1
Maximum Pressure (bar/psi)	2.8 / 40
Discharge Hose (m/ft)	6.1 / 20
Power Cord (m/ft)	1.82 / 6
UNIT DIMENSIONS & WEIGHTS	
Height (mm/in)	76/3
Width (mm/in)	140 / 5.5
Depth (mm/in)	190 / 7.5
Net Weight (kg/lb)	2.5 / 5.6
Gross Weight (kg/lb)	3.9 / 8.5



COMMON FEATURES

Frost Free Operation 'A+' Energy Rating **Deluxe Climate Controlled Defrost Full Cycle Airflow** 2 Ultra Humidity-Controlled **Crisper Bins with Glass Cover Shelf Covered Dairy Compartment Adjustable Wire Freezer Shelf Ice Tray Shelf and 2 Ice Trays Optional Ice Maker Kit (IM220) Reversible Doors Air Lock Door Gaskets Galvanized Steel Cabinet** 2 Adjustable and 2 Fixed Rollers

The newly expanded line of Gibson top mount refrigerators, built in North America, includes feature enhancements that make organizing and finding your food even easier. Please see page 3 for more details.



ISO 9001 & 14001 CERTIFIED FACILITY

Gibson International Company 10200 David Taylor Drive Charlotte, NC 28262 U.S.A

Design and specifications are subject to change without notice. Specification sheet colors may vary depending on equipment.

Electrolux Home Products, Inc. 2013 G13RF-MRTS23V9PF+-A Page 1 of 4











MRTS23V9PF

3 Half-Width Sliding SpillFree and 1 Full-Width SpillFree Shelves Full-Width Deli Drawer Front Crisper Controls 3 Adjustable, 1 Twin and 1 Large Fixed Door Bins Can/Bottle Rack Egg Storage Bin 2 Tall Bottle Retainers Freezer Liaht Slide-Out Freezer Basket Large Ice Server 2 Freezer Door Bins Easy Clean Stainless Steel Doors and Silver Cabinet



2 Half-Width Sliding SpillFree and 2 Full-Width SpillFree Shelves Full-Width Deli Drawer Front Crisper Controls Mid-Level Lighting 4 Adjustable and 1 Large Fixed Door Bins Can/Bottle Rack Egg Storage Bin 2 Tall Bottle Retainers Freezer Liaht Slide-Out Freezer Basket Large Ice Server 2 Tilt-Out Freezer Door Bins Glossy White Doors and White Cabinet



ENERGY

RATING



MRTS23V8PF

2 Half-Width Sliding SpillFree and 1 Full-Width and 1 Half-Width SpillFree Shelves Deli Drawer Side Crisper Controls Mid-Level Lighting 4 Adjustable and 1 Large Fixed Door Bins Can/Bottle Rack Egg Storage Bin 2 Tall Bottle Retainers Freezer Light Ice Server 1 Tilt-Out and 1 Fixed Freezer **Door Bins** Easy Clean Stainless Steel **Doors and Silver Cabinet**







COMMON FEATURES

Frost Free Operation
'A+' Energy Rating
Deluxe Climate Controlled Defrost
Full Cycle Airflow
2 Ultra Humidity-Controlled
Crisper Bins with Glass Cover Shelf
Covered Dairy Compartment
Adjustable Wire Freezer Shelf
Ice Tray Shelf and 2 Ice Trays
Optional Ice Maker Kit (IM220)
Reversible Doors
Air Lock Door Gaskets
Galvanized Steel Cabinet
2 Adjustable and 2 Fixed Rollers







MRTG23V7PW

3 Full-Width Adjustable Glass Shelves Deli Drawer Side Crisper Controls 4 Adjustable and 1 Large Fixed Door Bins 1 Tall Bottle Retainer and 1 Door Snugger Freezer Light Ice Server 2 Freezer Door Bins White Doors and White Cabinet







MRTW23V7PW

3 Full-Width Adjustable
Wire Shelves
Deli Drawer
Side Crisper Controls
Mid-Level Lighting
4 Adjustable and 1 Large
Fixed Door Bins
2 Tall Bottle Retainers and
1 Door Snugger
Slide-Out Freezer Basket
2 Freezer Door Bins
White Doors and White
Cabinet



Design and specifications are subject to change without notice. Specification sheet colors may vary depending on equipment.

Gibson is a registered trademark © Electrolux Home Products, Inc. 2013
G13RF-MRTS23V9PF+-A Page 2 of 4







MRTW23V5PP

2 Full-Width Adjustable Wire Shelves Side Crisper Controls 2 Large Fixed Door Bins and 1 Door Rack Door Snugger 2 Freezer Door Racks Glossy White Doors and White Cabinet



The 581-liter/20.5 cu.ft line offers 6 models from which to choose. These models have earned an 'A+' **Energy Rating which will save you** money as well as save the environment. The Deluxe Climate **Controlled Defrost allows the** defrost cycle to occur as necessary according to climate and usage conditions, even in the event of frequent power outages. The result is energy savings for you.

All of these models are also built with new coordinating metal handles. Select models have improved natural look lighting that is achieved with special blue light bulb shields.

Your fruits and vegetables will last longer when stored in the Ultra **Humidity-Controlled Crisper Bins.** These models have either front or side controls on the crisper bins.

You can have peace of mind knowing that your food is being preserved in ideal conditions in a Gibson refrigerator.

10200 David Taylor Drive Charlotte, NC 28262 U.S.A. www.gibson-intl.com

Design and specifications are subject to change without notice. Specification sheet colors may vary depending on equipment.

Gibson is a registered trademark © Electrolux Home Products, Inc. 2013 G13RF-MRTS23V9PF+-A Page 3 of 4

FEATURES

Select models are designed with additional bins, drawers and baskets that make organizing and finding your food

Pull-Out Freezer Basket

Easily reach items by eliminating stretching to get to frozen food stored in the back of this basket.

Tilt-Out Freezer Door Bin

This bin tilts forward so that you can quickly grab packages stored in the front or back.

Adjustable Freezer Shelf

Place the shelf in one of two positions to meet your freezer storage needs.

Twin Bin with Lift-Up Shelf

This adjustable two-level door bin has a shelf that can be lifted up to fit tall items.

Full-Width Deli Drawer

Conveniently keep meat, cheese, yogurt and even platters of food in this extra wide drawer.

Half-Width Adjustable Shelves

Arrange these refrigerator shelves, some of which slide out to bring the food to you, in a variety of ways to accommodate any size container, package or bottle.

Air Lock Door Gaskets

The improved cabinet liner and door gasket design increases energy efficiency by eliminating air from escaping from the interior.

Reversible Doors

All models now have doors that can open from the left or right to meet your kitchen's requirements.















MODELS	MRTS23V9PF	MRTH23V9PP	MRTS23V8PF	MRTG23V7PW	MRTW23V7PW	MRTW23V5PP
Voltage, Hertz	220-240, 50/60	220-240, 50/60	220-240, 50/60	220-240, 50/60	220-240, 50/60	220-240, 50/60
AHAM Net Capacity (L/cu ft)	581 / 20.5	581 / 20.5	581 / 20.5	581 / 20.5	581 / 20.5	581 / 20.5
SO Gross Capacity (L/cu ft)	575 / 20.3	575 / 20.3	575 / 20.3	578 / 20.4	578 / 20.4	575 / 20.3
SO Frozen Food Capacity (L/cu ft) SYSTEM FEATURES	139 / 4.9	139 / 4.9	139 / 4.9	139 / 4.9	139 / 4.9	139 / 4.9
00 % Frost Free	Yes	Yes	Yes	Yes	Yes	Yes
ADC4 **	Yes	Yes	Yes	Yes	Yes	Yes
Euro Energy Rating	A+	A+	A+	A+	A+	A+
Climate Class ***	Т	T	Т	Т	Т	Т
Reversible Doors	Yes	Yes	Yes	Yes	Yes	Yes
Galvanized Steel Cabinet	Yes	Yes	Yes	Yes	Yes	Yes
2 Adjustable & 2 Fixed Rollers	Yes	Yes	Yes	Yes	Yes	Yes
AutoClimate Defrost	Yes	Yes	Yes	Yes	Yes	Yes
Approvals	TUV, CE,	TUV, CE,	TUV, CE,	TUV, CE,	TUV, CE,	TUV, CE,
	SASO Pending	SASO Pending	SASO Pending	SASO Pending	SASO Pending	SASO Pending
Door Color	Coated Stainless Steel	Glossy White	Coated Stainless Steel	White	White	Glossy White
Cabinet Color	Silver	White	Silver	White	White	White
REFRIGERATOR FEATURES						
Refrigerator Shelves *	3 HW Sliding	2 HW Sliding	2 HW Sliding	3 FW Adjustable	3 FW Adjustable	2 FW Adjustable
	SpillFree,	SpillFree,	SpillFree,	Glass	Wire	Wire
	1 FW SpillFree	2 FW SpillFree	1 HW Fixed SpillFree, 1 FW SpillFree			
Cantilever Shelf Style	Yes	Yes	Yes	No	No	No
) Deli Drawer	Yes - Full Width	Yes - Full Width	Yes	Yes	Yes	No
Crispers	2	2	2	2	2	2
Crisper Cover	Glass	Glass	Glass	Glass	Glass	Glass
Humidity Control	Yes - Front	Yes - Front	Yes - Side	Yes - Side	Yes - Side	Yes - Side
Mid-Level Lighting	No	No	Yes	No	Yes	No No
Refrigerator Door Shelves	3 Adjustable	4 Adjustable	4 Adjustable	4 Adjustable	4 Adjustable	2 Large
reingerator Door Shelves	•	Clear Bins,	Clear Bins,	,	,	•
	Clear Bins,	,		Clear Bins,	Clear Bins,	White Bins,
	1 Twin Bin,	1 Large Fixed	1 Large Fixed	1 Large Fixed	1 Large Fixed	1 Rack
	1 Large Fixed Bin	Bin	Bin	Bin	Bin	
Bin Grippers	Yes - 3	Ye - 3	Yes - 3	No	No	No
Covered Dairy Compartment	Yes	Yes	Yes	Yes	Yes	Yes
Tall Bottle Retainers / Door Snuggers	2/0	2/0	1/0	1 / 1	2 / 1	0 / 1
Egg Storage / Utility Bin	Yes	Yes	Yes	No	No	No
Can/Bottle Rack	Yes	Yes	Yes	No	No	No
REEZER FEATURES						
Freezer Light	Yes	Yes	Yes	Yes	No	No
Freezer Shelves	1 Adjustable,	1 Adjustable,	1 Adjustable	1 Adjustable	1 Adjustable,	1 Adjustable
	1 Slide-Out	1 Slide-Out			1 Slide-Out	
	Basket	Basket			Basket	
ce Tray Shelf	Yes	Yes	Yes	Yes	Yes	Yes
ce Bucket	Yes - Large	Yes - Large	Yes - Small	Yes - Small	No	No
ce Trays	2	2	2	2	2	2
Freezer Door Shelves	2 Clear Bins	2 Tilt-Out Bins	1 Tilt-Out Bin 1 White Bin	2 Clear Bins	2 White Bins	2 Racks
Automatic Ice Maker/Kit Number UNIT DIMENSIONS & WEIGHT	Optional / IM220	Optional / IM220	Optional / IM220	Optional / IM220	Optional / IM220	Optional / IM220
Height (mm/in)	1727 / 68	1727 / 68	1727 / 68	1727 / 68	1727 / 68	1727 / 68
Width (mm/in)	762 / 30	762 / 30	762 / 30	762 / 30	762 / 30	762 / 30
Depth (mm/in)	807 / 31.7	807 / 31.7	807 / 31.7	807 / 31.7	807 / 31.7	807 / 31.7
Net Weight (kg/lb)	93 / 205	93 / 205	93 / 205	93 / 205	93 / 205	93 / 205
3 . 3 .	93 / 203	93 / ZU3	93 / ZUJ	93 / ZUJ	93 / ZUJ	93 / 203
CARTON DIMENSIONS & WEIGHT	1770 / 70	1770 / 70	1770 / 70	1770 / 70	1770 / 70	1770 / 70
Height (mm/in)	1778 / 70	1778 / 70	1778 / 70	1778 / 70	1778 / 70	1778 / 70
Width (mm/in)	768 / 30.25	768 / 30.25	768 / 30.25	768 / 30.25	768 / 30.25	768 / 30.25
Depth (mm/in)	851 / 33.5	851 / 33.5	851 / 33.5	851 / 33.5	851 / 33.5	851 / 33.5
Gross Weight (kg/lb)	100 / 220	100 / 220	100 / 220	100 / 220	100 / 220	100 / 220
Container Loading (20'/40'/40'HC)	20 / 42 / 52	20 / 42 / 52	20 / 42 / 52	20 / 42 / 52	20 / 42 / 52	20 / 42 / 52

^{*} FW = Full Width; HW = Half Width

Page 4 of 4

^{**} New and improved Deluxe Climate Controlled Defrost with less energy consumption. ADC4 is capable of keeping track of cumulative compressor cycle time and executing defrost cycles promptly, even in the condition of power loss.

^{***} Per IEC 60335 Safety



COMMON FEATURES

Frost Free Operation
'A+' Energy Rating
Deluxe Climate Controlled Defrost
Full Cycle Airflow
2 Ultra Humidity-Controlled
Crisper Bins with Glass Cover Shelf
Covered Dairy Compartment
Optional Ice Maker Kit (IM220)
Reversible Doors
Galvanized Steel Cabinet
2 Adjustable and 2 Fixed Rollers

The newly expanded line of Gibson top mount refrigerators, built in North America, includes feature enhancements that make organizing and finding your food even easier. Please see pages 2 and 3 for more details.

The extra large 521 liter and 516 liter line offers 5 models from which to choose. These models have earned an 'A+' Energy Rating which will save you money as well as save the environment. The Deluxe Climate Controlled Defrost allows the defrost cycle to occur as necessary according to climate and usage conditions, even in the event of frequent power outages. The result is energy savings for you.

Gibson

7 YEAR

WARRANTY

ISO 9001 & 14001

Gibson International Company 10200 David Taylor Drive Charlotte, NC 28262 U.S.A. www.gibson-intl.com

Design and specifications are subject to change without notice. Specification sheet colors may vary depending on equipment.

Gibson is a registered trademark © Electrolux Home Products, Inc. 2013
G13RF-MRTS20V9PP+-B Page 1 of 3











MRTS20V9PP

3 Half-Width Sliding

SpillFree and 1 Full-Width

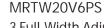
SpillFree Glass Shelves Full-Width Deli Drawer Front Crisper Controls Mid-Level Lighting 3 Adjustable, 1 Twin and 1 Large Fixed Door Bins Can/Bottle Rack Egg Storage Bin 2 Tall Bottle Retainers Freezer Light Adjustable Wire Freezer Shelf Ice Tray Shelf, 2 Ice Trays, and Large Ice Server 1 Tilt-Out and 1 Fixed Freezer **Door Bins** Glossy White Doors and White Cabinet





MRTG20V8PS

2 Full-Width Adjustable SpillFree Glass Shelves Full-Width Deli Drawer Front Crisper Controls 4 Adjustable and 1 Large Fixed Door Bins Tall Bottle Retainer Freezer Light Adjustable Glass Freezer Shelf Slide-Out Freezer Basket Ice Tray Shelf, 2 Ice Trays, and Large Ice Server 2 Fixed Freezer Door Bins Stainless Steel Doors and Silver Cabinet



3 Full-Width Adjustable Wire Shelves Side Crisper Controls 3 Full-Width Door Racks Tall Bottle Retainer Movable Mini Freezer Shelf 2 Fixed Freezer Door Bins Stainless Steel Doors and Black Cabinet







COMMON FEATURES

Frost Free Operation
'A+' Energy Rating
Deluxe Climate Controlled Defrost
Full Cycle Airflow
2 Ultra Humidity-Controlled
Crisper Bins with Glass Cover Shelf
Covered Dairy Compartment
Optional Ice Maker Kit (IM220)
Reversible Doors
Galvanized Steel Cabinet
2 Adjustable and 2 Fixed Rollers

All of these models are also built with new coordinating metal handles. Select models have improved natural look lighting that is achieved with special blue light bulb shields.

Your fruits and vegetables will last longer when stored in the Ultra Humidity-Controlled Crisper Bins. These models have either front or side controls on the crisper bins.

You can have peace of mind knowing that your food is being preserved in ideal conditions in a Gibson refrigerator.

Gibson International Company 10200 David Taylor Drive Charlotte, NC 28262 U.S.A. www.gibson-intl.com

Design and specifications are subject to change without notice. Specification sheet colors may vary depending on equipment.

Gibson is a registered trademark © Electrolux Home Products, Inc. 2013
G13RF-MRTS20V9PP+-B Page 2 of 3







MRTW20V5PW

3 Full-Width Adjustable

Wire Shelves
Deli Drawer
Side Crisper Controls
3 Extra Large Fixed Door Bins
1 Tall Bottle Retainer and
1 Door Snugger
Adjustable Wire Freezer Shelf
Ice Tray Shelf, 2 Ice Trays, and
Ice Server
2 Freezer Door Racks
White Doors and White
Cabinet





MRTW20V3PW

2 Full-Width Adjustable
Wire Shelves
Deli Drawer
Side Crisper Controls
3 Full-Width Door Racks
1 Tall Bottle Retainer and
1 Door Snugger
Movable Mini Freezer Shelf
2 Ice Trays
2 Freezer Door Racks
White Doors and White
Cabinet



Select models are designed with additional bins, drawers and baskets that make organizing and finding your food easier.

Pull-Out Freezer Basket Easily reach items by eliminating stretching to get to frozen food stored in the back of this basket.

Tilt-Out Freezer Door Bin
This bin tilts forward so that you can quickly
grab packages stored in the front or back.
Adjustable Freezer Shelf
Place the shelf in one of two positions to
meet your freezer storage needs.
Twin Bin with Lift-Up Shelf
This adjustable two-level door bin has a
shelf that can be lifted up to fit tall items.







Specifications - Top Mount Refrigerators



Full-Width Deli Drawer Conveniently keep meat, cheese, yogurt and even platters of food in this extra wide drawer.



Half-Width Adjustable Shelves Arrange these refrigerator shelves, some of which slide out to bring the food to you, in a variety of ways to accommodate any size container, package or bottle.



Reversible Doors
All models now have
doors that can open from
the left or right to suit
your kitchen's layout.
Movable Mini Freezer
Shelf
The mini shelf can be
moved anywhere in the
freezer compartment.
Small items can be stored
underneath it.



MODELC	MADTCOOLIODD	MADTOOOLIODO	MOTIMOONIADO	MADTIMOOMEDIA	MOTIMOOMODIM
MODELS	MRTS20V9PP	MRTG20V8PS	MRTW20V6PS	MRTW20V5PW	MRTW20V3PW
Voltage, Hertz	220-240, 50/60	220-240, 50/60	220-240, 50/60	220-240, 50/60	220-240, 50/60
AHAM Net Capacity (L/cu ft)	521 / 18.4	521 / 18.4	516 / 18.2 509 / 18.0	516 / 18.2	516 / 18.2
ISO Gross Capacity (L/cu ft)	515 / 18.2	515 / 18.2		509 / 18.0	509 / 18.0
ISO Frozen Food Capacity (L/cu ft) SYSTEM FEATURES	106 / 3.7	106 / 3.7	106 / 3.7	106 / 3.7	106 / 3.7
	Voc	Voc	Voo	Voc	Voc
100 % Frost Free ADC4 **	Yes Yes	Yes Yes	Yes Yes	Yes Yes	Yes Yes
Euro Energy Rating	A+	A+	A+	A+	A+
Climate Class ***	T T	T T	T T	T T	T
Reversible Doors	Yes	Yes	Yes	Yes	Yes
Galvanized Steel Cabinet	Yes	Yes	Yes	Yes	Yes
2 Adjustable & 2 Fixed Rollers	Yes	Yes	Yes	Yes	Yes
AutoClimate Defrost	Yes	Yes	Yes	Yes	Yes
Approvals	TUV, CE,	TUV, CE,	TUV, CE,	TUV, CE,	TUV, CE,
Αρριοναίο	SASO Pending	SASO Pending	SASO Pending	SASO Pending	SASO Pending
Door Color	Glossy White	Stainless Steel	Stainless Steel	White	White
Cabinet Color	White	Silver	Black	White	White
REFRIGERATOR FEATURES	WINC	Silvei	Didek	WITHO	Willie
Refrigerator Shelves *	3 HW Sliding	2 FW Adjustable	2 FW Adjustable	3 FW Adjustable	2 FW Adjustable
nonigorator enervee	1 FW SpillFree	SpillFree Glass	Wire	Wire	Wire
Cantilever Shelf Style	Yes	No	No	No	No
Deli Drawer	Yes - Full Width	Yes - Full Width	No	Yes	Yes
Crispers	2	2	2	2	2
Crisper Cover	Glass	Glass	Glass	Glass	Glass
Humidity Control	Yes - Front	Yes - Front	Yes - Side	Yes - Side	Yes - Side
Mid-Level Lighting	Yes	No	No	No	No
Refrigerator Door Shelves	3 Adjustable	4 Adjustable	3 Full Racks	3 Large Bins	3 Full Racks
J J	Clear Bins,	Clear Bins,		3	
	1 Twin Bin,	1 Large Fixed Bin			
	1 Large Fixed Bin	· ·			
Bin Grippers	3	3	No	No	No
Covered Dairy Compartment	Yes	Yes	Yes	Yes	Yes
Tall Bottle Retainer / Door Snugger	2/0	1/0	1/0	1/1	1/1
Egg Storage / Utility Bin	Yes	No	No	No	No
Can/Bottle Rack	Yes	No	No	No	No
FREEZER FEATURES					
Freezer Light	Yes	Yes	No	No	No
Freezer Shelves	1 Adjustable	 Adjustable, 	Movable Mini Shelf	1 Adjustable	Movable Mini Shelf
		1 Slide-Out Basket			
Ice Tray Shelf	Yes	Yes	No	Yes	No
Ice Bucket	Yes - Large	Yes - Large	No	Yes	No
Ice Trays	2	2	2	2	2
Freezer Door Shelves	1 Tilt-Out Bin	2 Clear Bins	2 White Bins	2 Racks	2 Racks
	1 Clear Bin				
Automatic Ice Maker/Kit Number	Optional / IM220	Optional / IM220	Optional / IM220	Optional / IM220	Optional / IM220
UNIT DIMENSIONS & WEIGHT	4.54 / 45			4.54 (.5	4.54 / .5
Height (mm/in)	1651 / 65	1651 / 65	1651 / 65	1651 / 65	1651 / 65
Width (mm/in)	762 / 30	762 / 30	762 / 30	762 / 30	762 / 30
Depth (mm/in)	759 / 29.8	759 / 29.8	759 / 29.8	759 / 29.8	759 / 29.8
Net Weight (kg/lb)	86 / 190	86 / 190	86 / 190	86 / 190	86 / 190
CARTON DIMENSIONS & WEIGHT	1715 / 47 5	1715 / / 7 5	1715 / / 7 5	1715 / 47 5	1715 / 47 5
Height (mm/in)	1715 / 67.5	1715 / 67.5	1715 / 67.5	1715 / 67.5	1715 / 67.5
Width (mm/in)	765 / 30.5	765 / 30.5	765 / 30.5	765 / 30.5	765 / 30.5
Depth (mm/in)	813 / 32 93 / 205	813 / 32 93 / 205	813 / 32 93 / 205	813 / 32 93 / 205	813 / 32 93 / 205
Gross Weight (kg/lb)					
Container Loading (20'/40'/40'HC)	21 / 42 / 63	21 / 42 / 63	21 / 42 / 63	21 / 42 / 63	21 / 42 / 63

^{*} FW = Full Width; HW = Half Width

^{**} New and improved Adaptive Defrost Control with less energy consumption. ADC4 is capable of keeping track of cumulative compressor cycle time and executing defrost cycles promptly, even in the condition of power loss.



COMMON FEATURES

Frost Free Operation 'A+' Energy Rating **Deluxe Climate Controlled Defrost Full Cycle Airflow Covered Dairy Compartment Optional Ice Maker Kit (IM220) Reversible Doors** Air Lock Door Gaskets **Galvanized Steel Cabinet** 2 Adjustable and 2 Fixed Rollers

The newly expanded line of Gibson top mount refrigerators, built in North America, includes feature enhancements that make organizing and finding your food even easier.

The 467 liter and 419 liter line offers 3 models from which to choose. The 467 liter models have earned an 'A+' Energy Rating which will save you money as well as save the environment. The Deluxe **Climate Controlled Defrost allows** the defrost cycle to occur as necessary according to climate and usage conditions, even in the event of frequent power outages. The result is energy savings for you.

Gibson

7 YEAR

WARRANTY

ISO 9001 & 14001 CERTIFIED FACILITY

Gibson International Company 10200 David Taylor Drive Charlotte, NC 28262 U.S.A

Design and specifications are subject to change without notice. Specification sheet colors may vary depending on equipment.

Electrolux Home Products, Inc. 2013 G13RF-MRTG18V5PW+-A Page 1 of 2







MRTG18V5PW

2 Full-Width Adjustable Glass Shelves

Deli Drawer

2 Ultra Humidity-Controlled Crisper Bins with Cover Shelf Side Crisper Controls

2 Large Fixed Door Bins and 1 Door Rack

Tall Bottle Retainer and Door Snugger

Adjustable Wire Freezer Shelf Ice Tray Shelf and 2 Ice Trays 2 Freezer Door Racks White Doors and White

Cabinet







MRTW18V4PW

3 Full-Width Adjustable Wire Shelves Deli Drawer

2 Ultra Humidity-Controlled Crisper Bins with Cover Shelf Side Crisper Controls

2 Large Fixed Door Bins and 1 Door Rack

Tall Bottle Retainer and Door Snugger

Adjustable Wire Freezer Shelf 2 Ice Trays

2 Freezer Door Racks White Doors and White Cabinet








MRTG15V4PW

Cabinet

2 Full-Width Adjustable Glass Shelves Full-Width Crisper Bin with Cover Shelf 2 Full-Width and 1 Half-Width **Door Racks** Adjustable Wire Freezer Shelf 2 Ice Trays 2 Freezer Door Racks White Doors and White







Ultra Humidity-Controlled Crisper Bins

Your fruits and vegetables will last longer when stored in these bins. The separate humidity controls for 467 liter models are located on the side of the bins.



Adjustable Freezer Shelf

Place the shelf in one of two positions to meet your freezer storage needs.

Air Lock Door Gaskets

The improved cabinet liner and door gasket design increases energy efficiency by eliminating air from escaping from the interior.

Reversible Doors

All models now have doors that can open from the left or right to meet your kitchen's requirements.

Oversized Door Bins

Easily store wide and tall items in the extra large bins.



You can have peace of mind knowing that your food is being preserved in ideal conditions in a Gibson refrigerator.

MODELS	MRTG18V5PW	MRTW18V4PW	MRTG15V4PW
Voltage, Hertz	220-240, 50/60	220-240, 50/60	220-240, 50/60
AHAM Net Capacity (L/cu ft)	467 / 16.5	467 / 16.5	419 / 14.8
ISO Gross Capacity (L/cu ft)	462 / 16.3	462 / 16.3	413 / 14.6
ISO Frozen Food Capacity (L/cu ft)	97 / 3.4	97 / 3.4	97 / 3.4
SYSTEM FEATURES			
100 % Frost Free	Yes	Yes	Yes
ADC4 **	Yes	Yes	Yes
Euro Energy Rating	A+	A+	Α
Climate Class ***	Т	Т	Т
Reversible Doors	Yes	Yes	Yes
Galvanized Steel Cabinet	Yes	Yes	Yes
2 Adjustable & 2 Fixed Rollers	Yes	Yes	Yes
AutoClimate Defrost	Yes	Yes	Yes
Approvals	TUV, CE,	TUV, CE,	TUV, CE
	SASO Pending	SASO Pending	SASO Pending
Door Color	White	White	White
Cabinet Color	White	White	White
REFRIGERATOR FEATURES			
Refrigerator Shelves *	2 FW Adjustable	3 FW Adjustable	2 FW Adjustable
	Glass	Wire	Glass
Cantilever Shelf Style	No	No	No
Deli Drawer	Yes	Yes	No
Crispers	2	2	1
Crisper Cover	Plastic	Plastic	Plastic
Humidity Control	Yes - Side	Yes - Side	No
Mid-Level Lighting	No	No	No
Refrigerator Door Shelves	2 Large Bins,	2 Large Bins,	1 Half Rack,
	1 Full Rack	1 Full Rack	2 Full Racks
Bin Grippers	No	No	No
Covered Dairy Compartment	Yes	Yes	Yes
Tall Bottle Retainer / Door Snugger	1 / 1	1/1	1/0
Egg Storage / Utility Bin	No	No	No
Can/Bottle Rack	No	No	No
FREEZER FEATURES			
Freezer Light	No	No	No
Freezer Shelves	1 Adjustable	1 Adjustable	1 Adjustable
Ice Tray Shelf	Yes	No	No
Ice Bucket	No	No	No
lce Trays	2	2	2
Freezer Door Shelves	2 Racks	2 Racks	2 Racks
Automatic Ice Maker/Kit Number	Optional / IM220	Optional / IM220	Optional / IM220
UNIT DIMENSIONS & WEIGHT			
Height (mm/in)	1625 / 64	1625 / 64	1499 / 59
Width (mm/in)	721 / 28.4	721 / 28.4	721 / 28.4
Depth (mm/in)	746 / 29.4	746 / 29.4	746 / 29.4
Net Weight (kg/lb)	80 / 175	80 / 175	73 / 160
CARTON DIMENSIONS & WEIGHT			
Height (mm/in)	1715 / 67.5	1715 / 67.5	1568 / 61.75
Width (mm/in)	765 / 30.5	765 / 30.5	743 / 29.25
Depth (mm/in)	813 / 32	813 / 32	787 / 31
Gross Weight (kg/lb)	93 / 205	93 / 205	80 / 175
Container Loading (20'/40'/40'HC)	21 / 42 / 63	21 / 42 / 63	21 / 42 / 63

^{*} FW = Full Width; HW = Half Width

^{**} New and improved Deluxe Climate Controlled Defrost with less energy consumption. ADC4 is capable of keeping track of cumulative compressor cycle time and executing defrost cycles promptly, even in the condition of power loss.

^{***} Per IEC 60335 Safety



Manual Defrost Built-In (External Door Panels Required)

R134A Refrigerant

4 Wire Refrigerator Shelves

2 Crisper Bins

Dairy Compartment

4 Half-Width Adjustable and 2 Full-Width Fixed Door Racks

Egg Holder

Wire Freezer Shelf

Ice Cube Tray

Reversible Doors

White Color



The Gibson GRJV22GGIWT top mount refrigerator is designed for built-in installation (door panels not included) and requires manual defrosting.

The unique 'Peace of Mind' 7-Year Sealed System Warranty is a special guarantee that

MODEL

Voltage, Hertz



covers the compressor and all parts of the refrigerator's sealed system.

GRJV22GGIWT 220-240,50

You can have peace of mind knowing that your food is being preserved in ideal conditions in a Gibson refrigerator.

10114907110112	
Plug	British
Net Volume (L/cu ft)	218 / 7.
Refrigerator Net Volume (L/cu ft)	176 / 6.
Freezer Net Volume Capacity (L/cu ft)	42 / 1.5
SYSTEM FEATURES	
Refrigerant	R134A
Energy Class	В
Climate Class	T
100% Frost Free	No
Reversible Doors	Yes
Door Handle	Integrate
Leveling Feet	Yes
Approvals	CE, RoH
Color*	White
UNIT DIMENSIONS & WEIGHT	
Height (mm/in)	1445 / 56

Net volume (L/cu It)	218/7.7
Refrigerator Net Volume (L/cu ft)	176 / 6.2
Freezer Net Volume Capacity (L/cu ft)	42 / 1.5
SYSTEM FEATURES	
Refrigerant	R134A
Energy Class	В
Climate Class	T
100% Frost Free	No
Reversible Doors	Yes
Door Handle	Integrated
Leveling Feet	Yes
Approvals	CE, RoHS
Color*	White
UNIT DIMENSIONS & WEIGHT	
Height (mm/in)	1445 / 56.9
Width (mm/in)	540 / 21.3
Depth (mm/in)	545 / 21.5
Net Weight (kg/lb)	42.3 / 93.3
CARTON DIMENSIONS & WEIGHT	
Height (mm/in)	1509 / 59.4
Width (mm/in)	584 / 23
Depth (mm/in)	600 / 23.6
Gross Weight (kg/lb)	46.5 / 102.5
Container Loading (40'/40'HC)	107 / 133

^{*} Decorative panels required (not included)

ISO 9001 & 14001 CERTIFIED FACILITY

10200 David Taylor Drive Charlotte, NC 28262 U.S.A www.gibson-intl.com

Design and specifications are subject to change without notice. Specification sheet colors may vary depending on equipment.

Gibson

WARRANTY

Electrolux Home Products, Inc. 2012 G12RF-GRJV22GGIWT-A



Frost Free Operation
R134A Refrigerant
3 Glass Refrigerator Shelves
2 Crisper Bins
Dairy Compartment
4 Half-Width Adjustable and
2 Full-Width Fixed Door Bins
Bottle Shelf

Egg Holder 3 Freezer Drawers Ice Cube Tray Reversible Doors Stainless Steel



The Gibson GROH33GGCST bottom mount refrigerator has frost free operation and is designed with classic stainless steel.

The unique 'Peace of Mind' 7-Year Sealed System Warranty is a special guarantee that covers the compressor and all parts of the

Container Loading (40'/40'HC)



refrigerator's sealed system.

51 / 72

You can have peace of mind knowing that your food is being preserved in ideal conditions in a Gibson refrigerator.

MODEL	GROH33GGCST
Voltage, Hertz	220-240, 50
Plug	British
Net Volume (L/cu ft)	322 / 11.4
Refrigerator Net Volume (L/cu ft)	231 / 8.2
Freezer Net Volume Capacity (L/cu ft)	87 / 3
SYSTEM FEATURES	
Refrigerant	R134A
Energy Class	В
Climate Class	T
100% Frost Free	Yes
Reversible Doors	Yes
Rear Rollers	Yes
Approvals	-
Color	Stainless Steel
UNIT DIMENSIONS & WEIGHT	
Height (mm/in)	1850 / 72.8
Width (mm/in)	600 / 23.6
Depth (mm/in)	650 / 25.6
Net Weight (kg/lb)	68 / 150
CARTON DIMENSIONS & WEIGHT	
Height (mm/in)	1916 / 75.4
Width (mm/in)	664 / 26.1
Depth (mm/in)	713 / 28
Gross Weight (kg/lb)	73 / 160.9

ISO 9001 & 14001

Gibson International Company 10200 David Taylor Drive Charlotte, NC 28262 U.S.A. www.gibson-intl.com

Design and specifications are subject to change without notice. Specification sheet colors may vary depending on equipment.

Gibson 7 YEAR

WARRANTY

Gibson is a registered trademark © Electrolux Home Products, Inc. 2012 G12RF-GROH33GGCST-A



Easy Clean Stainless Steel Door with Grey Cabinet
Frost Free Operation
2 Adjustable Wire Shelves
2 Fixed Wire Shelves
2 Full-Width Sliding Baskets
Hanging Shelf
5 Half-Width Adjustable Door Bins,
1 Full-Width Fixed Bin and
1 Full-Width Tilt-Out Bin
Adjustable Temperature Control

Interior Light





The new Gibson MRA21V7MS all refrigerator is designed to make organizing your fresh foods easier. With numerous convenient compartments like the 5 Adjustable Door Bins, 4 Wire Shelves, Hanging Shelf and 2 Full-Width Sliding Baskets, the MRA21 has a place for large and small items. It also provides abundant space for large platters of food and a surplus of fruit and vegetables.

The Easy Clean Stainless Steel Door has a protective coating that reduces visible fingerprints and smudges.

MODEL

With Frost Free Operation, you are relieved of the burdensome chore of defrosting the freezer. The unique 'Peace of Mind' 7-Year Sealed System Warranty is a special guarantee that covers the compressor and all parts of the refrigerator's sealed system.

Pair the MRA21V7MS with matching upright freezer MUFF21V7MS for a Kitchen Combo with an enormous capacity of 1182 liters!

You can have peace of mind knowing that your food is being preserved in ideal conditions in a Gibson all refrigerator.

MRA21V7MS

117 / 258

12/28/28

Voltage, Hertz	220-240, 50/60
AHAM Net Capacity (L/cu ft)	581 / 20.5
SYSTEM FEATURES	
100 % Frost Free	Yes
Textured Steel Cabinet	Yes
Euro Energy Rating	В
Climate Class*	Т
Door Closer	Yes
Approvals	TUV, CE, RoHS
UNIT DIMENSIONS & WEIGHT	
Height (mm/in)	1811 /71.3
Height - Cabinet only (mm/in)	1793 / 70.6
Width (mm/in)	813 / 32
Depth with Door (mm/in)	726 / 28.6
Net Weight (kg/lb)	107 / 235
CARTON DIMENSIONS & WEIGHT	
Height (mm/in)	1879.5 / 74
Width (mm/in)	889 / 35
Depth with Door (mm/in)	851 / 33.5



ISO 9002 & 14001

Gibson International Company 10200 David Taylor Drive Charlotte, NC 28262 U.S.A. www.gibson-intl.com

Design and specifications are subject to change without notice. Specification sheet colors may vary depending on equipment.

Gibson is a registered trademark © Electrolux Home Products, Inc. 2012 G12RF-MRA21V7MS-B

Container Loading (20'/40'/40'HC)

Net Weight (kg/lb)



Frost Free Operation
Adjustable Temperature Control
2 Adjustable and 2 Fixed Wire
Shelves
2 Full-Width Sliding Baskets
Hanging Shelf
5 Adjustable Door Bins, 1 Fixed
Bin and 1 Tilt-Out Bin
Interior Light
Textured Steel Cabinet and Door
White Color





The Gibson MRA21V7HW all refrigerator is designed to make organizing your fresh foods easier. With numerous convenient compartments like the 5 Adjustable Door Bins, 4 Wire Shelves, Hanging Shelf and 2 Full-Width Sliding Baskets, the MRA21 has a place for large and small items. It also provides abundant space for large platters of food and a surplus of fruit and vegetables.

With Frost Free Operation, you are relieved of the burdensome chore of defrosting the

freezer. The unique 'Peace of Mind' 7-Year Sealed System Warranty is a special guarantee that covers the compressor and all parts of the refrigerator's sealed system.

Pair the MRA21V7HW with matching upright freezer MUFF21VLHW for a Kitchen Combo with an enormous capacity of 1182 liters!

You can have peace of mind knowing that your food is being preserved in ideal conditions in a Gibson all refrigerator.

Gibson International Company 10200 David Taylor Drive Charlotte, NC 28262 U.S.A.

Design and specifications are subject to change without notice. Specification sheet colors may vary depending on equipment.

Gibson is a registered trademark © Electrolux Home Products, Inc. 2012 G12RF-MRA21V7HW-A

MODEL	MRA21V7HW
Voltage, Hertz	220-240, 50/60
AHAM Net Capacity (L/cu ft)	581 / 20.5
SYSTEM FEATURES	
100 % Frost Free	Yes
Textured Steel Cabinet	Yes
Euro Energy Rating	В
Climate Class*	T
Door Closer	Yes
Approvals	TUV, CE, RoHS
UNIT DIMENSIONS & WEIGHT	
Height (mm/in)	1811 / 71.3
Width (mm/in)	813 / 32
Depth (mm/in)	726 / 28.6
Net Weight (kg/lb)	107 / 235
CARTON DIMENSIONS & WEIGH	łT
Height (mm/in)	1879.5 / 74
Width (mm/in)	889 / 35
Depth (mm/in)	851 / 33.5
Gross Weight (kg/lb)	117 / 258
Container Loading (20'/40'/40'HC)	12 / 28 / 28
*Climatic Class of the Appliance per IEC 40	7225 2 24



Easy Clean Stainless Steel Door with Grey Cabinet **Frost Free Operation** Cold Pro Plus Electronic Controls and Display with Safety Lock High Temperature Alarm Door Ajar Alarm Power Failure Alarm Fresh Air Filter Superior LED Lighting 3 Cantilever SpillFree Glass Shelves **Humidity Controlled Crisper with** Glass Cover Shelf and 2 Dividers Full-Width Snack Compartment **Covered Dairy Compartment** 2 Full-Width and 4 Half-Width Adjustable Door Bins Tall Bottle Retainer



Gibson International Company 10200 David Taylor Drive Charlotte, NC 28262 U.S.A. www.gibson-intl.com

Dynamic Condenser

Design and specifications are subject to change without notice. Specification sheet colors may vary depending on equipment.

Gibson is a registered trademark © Electrolux Home Products, Inc. 2012 G12RF-MRAD19V9KS-A



The new Gibson MRAD19V9KS all refrigerator is designed to make organizing your fresh foods easier. With numerous convenient compartments like the 4 Adjustable Door Bins and 2 Fixed Door Bins, 3 Glass Shelves, Snack Compartment and Dairy Compartment, the MRAD19 has a place for large and small items. It also provides abundant space for large platters of food and a surplus of fruit and vegetables.

The Easy Clean Stainless Steel Door has a protective coating that reduces visible fingerprints and smudges.

This model is designed with Cold Pro Plus Electronic Controls and Display on the interior. You can set the exact temperature on the display as well as activate the Safety Lock. The alarms alert you when the interior temperature rises to an unsafe level, power is lost or the door is left open. The



Fresh Air Filter removes odors from the freezer to keep your foods tasting fresh. The Superior LED Lighting gradually intensifies after you open the door and makes it easier to find your stored foods.

With Frost Free Operation, you are relieved of the burdensome chore of defrosting the freezer. The unique 'Peace of Mind' 7-Year Sealed System Warranty is a special guarantee that covers the compressor and all parts of the refrigerator's sealed system.

Pair this model with its companion upright freezer MUFD19V9KS for 1048 liters of fresh and frozen food storage. For a built-in look, add optional trim kit TRIMKITEZ2 for the pair and TRIMKITEZ1 for the refrigerator only.

You can have peace of mind knowing that your food is being preserved in ideal conditions in a Gibson all refrigerator.

	Gibsorraii reirigerator.
MODEL	MRAD19V9KS
Voltage, Hertz	220-240, 50/60
AHAM Net Capacity (L/cu ft)	524 / 18.5
SYSTEM FEATURES	
100 % Frost Free	Yes
Climate Class*	Т
Euro Energy Rating	В
Optional Built-In Trim Kit	TRIMKITEZ1 (single)
	TRIMKITEZ2 (dual)
Approvals	TUV, CE, RoHS
UNIT DIMENSIONS & WEIGHT	
Height (mm/in)	1813 /71.4
Height - Cabinet only (mm/in)	1793 / 70.6
Width (mm/in)	813 / 32
Depth with Door (mm/in)	673 / 26.5
Net Weight (kg/lb)	113 / 250
CARTON DIMENSIONS & WEIGHT	
Height (mm/in)	1879.5 / 74
Width (mm/in)	889 / 35
Depth (mm/in)	851 / 33.5
Net Weight (kg/lb)	117 / 258
Container Loading (20'/40'/40'HC)	14 / 30 / 30

^{*} Climatic Class of the Appliance per IEC 60335-2-24



Frost Free Operation Adjustable Temperature Control

- 1 Adjustable and 3 Fixed Wire Shelves
- 2 Full-Width Sliding Baskets
- 5 Adjustable Door Bins, 1 Fixed Bin and 1 Tilt-Out Bin

Interior Light

Textured Steel Cabinet and Door White Color





The Gibson MRA17V6HW all refrigerator is designed to make organizing your fresh foods easier. With numerous convenient compartments like the 5 Adjustable Door Bins, 4 Wire Shelves, and 2 Full-Width Sliding Baskets, the MRA17 has a place for large and small items. It also provides abundant space for large platters of food and a surplus of fruit and vegetables.

With Frost Free Operation, you are relieved of the burdensome chore of defrosting the freezer. The unique 'Peace of Mind' 7-Year

Sealed System Warranty is a special guarantee that covers the compressor and all parts of the refrigerator's sealed system.

Pair the MRA17V6HW with matching upright freezer MUFF17VLHW for a Kitchen Combo with an enormous capacity of 946

You can have peace of mind knowing that your food is being preserved in ideal conditions in a Gibson all refrigerator.

Charlotte, NC 28262 U.S.A

Design and specifications are subject to change without notice. Specification sheet colors may vary depending on equipment.

Electrolux Home Products, Inc. 2012

G12RF-MRA17V6HW-A

MODEL	MRA17V6HW
Voltage, Hertz	220-240, 50/60
AHAM Net Capacity (L/cu ft)	473 / 16.7
SYSTEM FEATURES	
100 % Frost Free	Yes
Textured Steel Cabinet	Yes
Euro Energy Rating	В
Climate Class*	T
Door Closer	Yes
Approvals	TUV, CE, RoHS
UNIT DIMENSIONS & WEIGHT	
Height (mm/in)	1671 / 65.8
Width (mm/in)	813 / 32
Depth (mm/in)	675 / 26.6
Net Weight (kg/lb)	91 / 200
CARTON DIMENSIONS & WEIGHT	
Height (mm/in)	1728 / 68
Width (mm/in)	889 / 35
Depth (mm/in)	800 / 31.5
Gross Weight (kg/lb)	95 / 208
Container Loading (20'/40'/40'HC)	14 / 30 / 45



Gibson



Easy Clean Stainless Steel Door with Grey Textured Steel Exterior Frost Free Operation
Adjustable Temperature Control Left Door Swing
4 Wire Freezer Shelves
3 Adjustable Shelf Organizers
2 Sliding Freezer Baskets with Adjustable Organizers
6 Door Racks
Interior Light





For maximum frozen food storage, invest in a new Gibson MUFF21VLMS upright freezer. These models are built in the US according to strict quality standards with numerous safety and convenience features. The Adjustable Organizers make it easier to keep your food organized and visible.

With Frost Free Operation, you are relieved of the burdensome chore of defrosting the freezer

The unique 'Peace of Mind' 7-Year Sealed System Warranty is a special guarantee that covers the compressor and all parts of the freezer's sealed system.

Pair the MUFF21VLMS upright freezer with the MRA21V7MS all refrigerator for 1162 liters of fresh and frozen food capacity.

You can have peace of mind knowing that your food is being preserved in ideal conditions in a Gibson upright freezer.

Gibson International Company 10200 David Taylor Drive Charlotte, NC 28262 U.S.A. www.gibson-intl.com

Design and specifications are subject to change without notice. Specification sheet colors may vary depending on equipment.

Gibson is a registered trademark © Electrolux Home Products, Inc. 2012 G12FF-MUFF21VLMS-A

MODEL Voltage, Hertz AHAM Net Capacity (L/cu ft) SYSTEM FEATURES	MUFF21VLMS 220-240, 50/60 581 / 20.5
100% Frost Free	Yes
Climate Class*	T
Dynamic Condenser	No
Euro Energy Rating	В
Door Swing	Left
Approvals	TUV, CE, RoHS SASO, TER
Cabinet Color	Grey
Door Color	Stainless Steel
UNIT DIMENSIONS & WEIGHT	
Height with Hinge (mm/in)	1811 / 71.3
Height - Cabinet Only (mm/in)	1793 / 70.6
Width (mm/in)	813 / 32
Depth with Door (mm/in)	726 / 28.6
Net Weight (kg/lb)	107 / 235
CARTON DIMENSIONS & WEIGHT	
Height (mm/in)	1879.5 / 74
Width (mm/in)	889 / 35
Depth (mm/in)	851 / 33.5
Gross Weight (kg/lb)	117 / 258
Container Loading (20'/40'/40'HC)	12 / 28 / 28



ISO 9002 & 14001



Upright Freezers

Frost Free Operation Cold Pro Electronic Controls and Display

High Temperature Alarm Door Ajar Alarm Right Door Swing

4 Wire Shelves

White Color

- 3 Adjustable Shelf Organizers (MUFF21)
- 2 Adjustable Shelf Organizers (MUFF17)
- 2 Sliding Storage Baskets with Adjustable Organizers and 6 Door Racks (MUFF21)

Sliding Storage Basket and 5 Door Racks (MUFF17) **Interior Light Lock with Pop-Out Key Textured Steel Exterior**



For maximum frozen food storage, invest in a Gibson upright freezer. These models are built in the US according to strict quality standards with numerous safety and convenience features. The Adjustable Organizers make it easier to keep your food organized and visible.

These models are designed with Cold Pro electronic controls and display on the exterior of the door. You can set one of seven temperature levels on the display. The alarms alert you when the interior temperature rises above -5 Celsius or the door is left open.

With Frost Free Operation, you are relieved of the burdensome chore of defrosting the freezer. The handy Lock with Pop-Out Key keeps the door closed and securely locked whenever you need to control access.

The unique 'Peace of Mind' 7-Year Sealed System Warranty is a special guarantee that covers the compressor and all parts of the freezer's sealed system.

You can have peace of mind knowing that your food is being preserved in ideal conditions in a Gibson upright freezer.

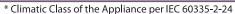
Gibson International Company 10200 David Taylor Drive Charlotte, NC 28262 U.S.A. www.gibson-intl.com

Design and specifications are subject to change without notice. Specification sheet colors may vary depending on equipment.

Gibson is a registered trademark ©

Electrolux Home Products, Inc. 2013 G12FF-MUFF21V7HW+-B

MODEL	MUFF21V7HW	MUFF17V6HW
Voltage, Hertz	220-240, 50/60	220-240, 50/60
AHAM Net Capacity (L/cu ft)	581 / 20.5	473 / 16.7
SYSTEM FEATURES		
100% Frost Free	Yes	Yes
Climate Class*	Т	Т
Dynamic Condenser	No	No
Euro Energy Rating	В	В
Door Swing	Right	Right
Approvals	TUV, CE, RoHS	TUV, CE, RoHS
Cabinet Color	White	White
Door Color	White	White
UNIT DIMENSIONS & WEIGHT		
Height with Hinge (mm/in)	1811 / 71.3	1671 / 65.8
Height - Cabinet Only (mm/in)	1793 / 70.6	1653 / 65.1
Width (mm/in)	813 / 32	813 / 32
Depth with Door (mm/in)	726 / 28.6	675 / 26.6
Net Weight (kg/ l b)	107 / 235	91 / 200
CARTON DIMENSIONS & WEIGH	IT	
Height with Hinge (mm/in)	1879.5 / 74	1728 / 68
Width (mm/in)	889 / 35	889 / 35
Depth with Door (mm/in)	851 / 33.5	800 / 31.5
Net Weight (kg/ l b)	117 / 258	95 / 208
Container Loading (20'/40'/40'HC) 12/28/28	14/30/45







ISO 9002 & 14001 CERTIFIED FACILITY



Upright Freezers

Frost Free Operation
Adjustable Temperature Control
Left Door Swing

- **4 Wire Shelves**
- 3 Adjustable Shelf Organizers (MUFF21)
- 2 Adjustable Shelf Organizers (MUFF17)
- 2 Sliding Storage Baskets with Adjustable Organizers and 6 Door Racks (MUFF21)

Sliding Storage Basket and 5 Door Racks (MUFF17) Interior Light

Lock with Pop-Out Key Textured Steel Exterior White Color





For maximum frozen food storage, invest in a Gibson upright freezer. These models are built in the US according to strict quality standards with numerous safety and convenience features. The new Adjustable Organizers make it easier to keep your food organized and visible.

The MUFF21VLHW and MUFF17VLHW have a left hand door swing and can be combined with the MRA21 or MRA17 to create the "Kitchen Combo". Each offers a combined capacity of 1,162 liters / 41 cu.ft or 946 liters / 34 cu.ft., respectively, for fresh and frozen foods.

With Frost Free Operation, you are relieved of the burdensome chore of defrosting the freezer. The handy Lock with Pop-Out Key keeps the door closed and securely locked whenever you need to control access.

The unique 'Peace of Mind' 7-Year Sealed System Warranty is a special guarantee that covers the compressor and all parts of the freezer's sealed system.

You can have peace of mind knowing that your food is being preserved in ideal conditions in a Gibson upright freezer.

Gibson International Compan	y
10200 David Taylor Drive	
Charlotte, NC 28262 U.S.A.	
www.gibson intl.com	

Design and specifications are subject to change without notice. Specification sheet colors may vary depending on equipment.

Gibson is a registered trademark © Electrolux Home Products, Inc. 2013

G12FF-MUFF21VLHW+-B

MODEL	MUFF21VLHW	MUFF17VLHW
Voltage, Hertz	220-240, 50/60	220-240, 50/60
AHAM Net Capacity (L/cu ft)	581 / 20.5	473 / 16.7
SYSTEM FEATURES		
100% Frost Free	Yes	Yes
Climate Class*	Т	T
Dynamic Condenser	No	No
Euro Energy Rating	В	В
Door Swing	Left	Left
Approvals	TUV, CE, RoHS	TUV, CE, RoHS
Cabinet Color	White	White
Door Color	White	White
UNIT DIMENSIONS & WEIGHT		
Height with Hinge (mm/in)	1811 / 71.3	1671 / 65.8
Height - Cabinet Only (mm/in)	1793 / 70.6	1653 / 65.1
Width (mm/in)	813 / 32	813 / 32
Depth with Door (mm/in)	726 / 28.6	675 / 26.6
Net Weight (kg/lb)	107 / 235	91 / 200
CARTON DIMENSIONS & WEIGH	Т	
Height with Hinge (mm/in)	1879.5 / 74	1728 / 68
Width (mm/in)	889 / 35	889 / 35
Depth with Door (mm/in)	851 / 33.5	800 / 31.5
Net Weight (kg/lb)	117 / 258	95 / 208
Container Loading (20'/40'/40'HC)	12/28/28	14/30/45



ISO 9002 & 14001

^{*} Climatic Class of the Appliance per IEC 60335-2-24

Easy Clean Stainless Steel Door with Grey Cabinet **Frost Free Operation Cold Pro Plus Electronic Controls** and Display with Safety Lock **High Temperature Alarm Door Ajar Alarm Power Failure Alarm Extreme Freeze Super Chill Airflow** Fresh Air Filter **Superior LED Lighting** 3 Glass Shelves 2 Sliding Storage Baskets with Adjustable Organizers 5 Adjustable Door Bins, 1 Fixed Bin and 1 Tilt-Out Bin **Interior Light Dynamic Condenser Left Door Swing**



Gibson International Company 10200 David Taylor Drive Charlotte, NC 28262 U.S.A. www.gibson-intl.com

Design and specifications are subject to change without notice. Specification sheet colors may vary depending on equipment.

Gibson is a registered trademark © Electrolux Home Products, Inc. 2012

G12FF-MUFD19V9KS-A



For maximum frozen food storage, invest in a new Gibson 19 cu.ft. upright freezer. This new model is built in the US according to strict quality standards with numerous safety and convenience features. The Easy Clean Stainless Steel Door has a protective coating that reduces visible fingerprints and smudges.

The MUFD19V9KS is designed with Cold Pro Plus Electronic Controls and Display on the interior. You can set the exact temperature on the display as well as activate the Safety Lock and Extreme Freeze functions. Extreme Freeze increases freeze time by 33% when you need to freeze food quickly. The alarms alert you when the interior temperature rises above -5 Celsius, power is lost or the door is left open.

Super Chill Airflow is created with two louvered ports that provide multi-directional airflow for superior and consistent freezing.



The Fresh Air Filter removes odors from the freezer to keep your foods tasting fresh. The Superior LED Lighting gradually intensifies after you open the door and makes it easier to find your stored foods.

With Frost Free Operation, you are relieved of the burdensome chore of defrosting the freezer. The unique 'Peace of Mind' 7-Year Sealed System Warranty is a special guarantee that covers the compressor and all parts of the freezer's sealed system.

Pair this model with its companion all refrigerator MRAD19V9KS for 1048 liters of fresh and frozen food storage. For a built-in look, add optional trim kit TRIMKITEZ2 for the pair and TRIMKITEZ1 for the freezer only.

You can have peace of mind knowing that your food is being preserved in ideal conditions in a Gibson upright freezer.

MODEL	MUFD19V9KS
Voltage, Hertz	220-240, 50/60
Capacity (L/cu ft)	524 / 18.5
SYSTEM FEATURES	
100% Frost Free	Yes
Climate Class*	T
Euro Energy Rating	В
Door Swing	Left
Optional Built-In Trim Kit	TRIMKITEZ1 (single)
	TRIMKITEZ2 (dual)
Approvals	TUV, CE, RoHS
UNIT DIMENSIONS & WEIGHT	
Height (mm/in)	1813 /71.4
Height - Cabinet only (mm/in)	1793 / 70.6
Width (mm/in)	813 / 32
Depth with Door (mm/in)	673 / 26.5
Net Weight (kg/lb)	111 / 245
CARTON DIMENSIONS & WEIGHT	
Height (mm/in)	1861 / 73.25
Width (mm/in)	861 / 33.9
Depth (mm/in)	776 / 30.6
Net Weight (kg/lb)	116 / 255
Container Loading (20'/40'/40'HC)	14/30/30



ISO 9002 & 14001

^{*} Climatic Class of the Appliance per IEC 60335-2-24

Adjustable Temperature Control Interior Light 3 Removable Baskets (MFC25 and MFC20) 2 Removable Baskets (MFC15) Lock with Pop-Out Key Power-On Light **Frost Indicator Button** Manual Defrost **Defrost Drain** Textured Steel Exterior and Interior White Color



Gibson International Company 10200 David Taylor Drive Charlotte, NC 28262 U.S.A. www.gibson-intl.com

Design and specifications are subject to change without notice. Specification sheet colors may vary depending on equipment.

Gibson is a registered trademark © Electrolux Home Products, Inc. 2012 G12FF-MFC25V7GW+-A



For maximum frozen food storage, invest in use in a home or a commercial business. a Gibson large-sized chest freezer.

The freezer temperature can be easily regulated by the Adjustable Control for a fully stocked or minimally stocked freezer. The Power-On Indicator Light assures you that power is going to the freezer and that your food is safe. The handy Lock with Pop-Out Key allows you to restrict access to the freezer if necessary.

These models have received a Commercial Rating, which means that they are suitable for

The unique 'Peace of Mind' 7-Year Sealed System Warranty is a special guarantee that covers the compressor and all parts of the freezer's sealed system.

You can have peace of mind knowing that your food is being preserved in ideal conditions in a Gibson chest freezer.





MODELS	MFC25V7GW	MFC20V6GW	MFC15V6GW
Voltage, Hertz	220-240, 50/60	220-240, 50/60	220-240, 50/60
Capacity (L/cu ft)	708 / 25.0	566 / 20.0	425 / 15.0
SYSTEM FEATURES Defrost Type Climate Class* Euro Energy Rating	Manual	Manual	Manual
	T	T	T
	C	C	C
Approvals Color UNIT DIMENSIONS & WEIGHT	TUV, CE, RoHS White	TUV, CE, RoHS White	•
Height (mm/in) Width (mm/in)	889 / 35 1861 / 73.2	889 / 35 1556 / 61.2 749 / 29.5	889 / 35 1219 / 48 749 / 29.5
Depth (mm/in) Net Weight (kg/lb) CARTON DIMENSIONS & WEIGHT		77 / 169	67 / 149
Height (mm/in)	933 / 36.7	933 / 36.7	933 / 36.7
Width (mm/in)	1930 / 76	1626 / 64	1295 / 51
Depth (mm/in)	838 / 33	838 / 33	838 / 33
Net Weight (kg/lb) Container Loading (20'/40'/40'HC)	108 / 238	97 / 213	73 / 162
	14 / 28 / 28	14 / 28 / 28	22 / 46 / 46



Laundry





7.0 kg Capacity 850RPM Maximum Spin Speed 14 Wash Programs 3 Detergent Compartments Rinse and Hold No Spin Spin Only Cold Wash Pre-wash **Delay Start Eco Wash** Cold Water Fill Drain Pump with Filter Stainless Steel Tub and Carboran Drum **Electronic Control System Balance Control System** Low and High Voltage Protection Failure Detection System Safety Lock 180 Degree Wide Door Opening

Radio Frequency Interference Filter

Removable Plastic Top

Adjustable Feet White Color

Gibson International Company 10200 David Taylor Drive Charlotte, NC 28262 U.S.A. www.gibson-intl.com

Design and specifications are subject to change without notice. Specification sheet colors may vary depending on equipment.

Gibson is a registered trademark © Electrolux Home Products, Inc. 2012 G12AW-GLCD07GFMW3-A



The 7.0kg front load washer GLCD07FGMW3 is designed with 14 wash programs that will efficiently wash all of your laundry. This model has numerous features that allow you to tailor the wash function to your needs, such as rinse and hold, no spin, spin only, cold wash, pre-wash and eco wash. Set the washer to start at a later time in the day with the delay start function.

This front load model is equipped with several safety features to give you extra peace of mind.

The safety lock prevents changes from being made to the control panel settings while the washer is operating. The low and high voltage protection stops the washer from operating if the voltage is below or above the 170-240 volt range. The failure detection system alerts you of a system failure through a blinking light displayed on the control panel.

You can have peace of mind with a Gibson washer!

MODELS	GLCD07FGMW3
Voltage, Hertz	220, 60
Plug	British
Capacity (Kg)	7.0
SYSTEM FEATURES	
Control Panel Knobs	1 14-Program Knob, 5-Push Buttons
Max Spin Speed (rpm)	850
Tub	Carboran
Drum	Stainless Steel
Water Fill	Cold
Color	White
Safety Standard	IEC 60335-1,-2-7
Approvals	SASO
UNIT DIMENSIONS & WEIGHT	
Height (mm/in)	850 / 33.5
Width (mm/in)	600 / 23.6
Depth (mm/in)	540 / 21.3
Net Weight (kg/lb)	60 / 132.0
CARTON DIMENSIONS & WEIGHT	
Height (mm/in)	873 / 34.4
Width (mm/in)	672 / 26.5
Depth (mm/in)	592 / 23.3
Gross Weight (kg/lb)	62 / 136.4
Container Loading (20'/40'/40'HC)	54 / - / 177



6.0 kg Capacity
Exhaust Venting
Electromechanical Controls
2 Temperature Settings
120-Minute Variable Timer
Safety Door Switch
Stainless Steel Drum
Reverse Tumbling
Lint Filter
Wall Mount Option
White Color

The 6.0kg dryer GKFM06FGMW3 is the perfect companion to front load washer model GLCD07FGMW3. This model has an exhaust vent to expel the air and is built with a stainless steel drum. If space is limited, you can mount this dryer on the wall.

The GKFM06FGMW3 operates with reverse tumbling action with high and medium temperature levels that can be set for up to 120 minutes.

You can have peace of mind with a Gibson dryer!

MODELS GKFM06FGMW3 Voltage, Hertz 220, 60 Plug British Capacity (Kg) 6.0 SYSTEM FEATURES Control Panel Knobs 1 Program Knob, 1-Push Buttons Power (kW) 2240 **Heater Power** 2100 Drum Stainless Steel **Drying System Exhaust Venting** Heater Type **Dual Element Compact** Color White Safety Standard IEC 60335-1, IEC 60335-2-11 **UNIT DIMENSIONS & WEIGHT** Height (mm/in) 800 / 31.5 Width (mm/in) 605 / 23.8 Depth (mm/in) 560 / 22.1 Net Weight (kg/lb) 27 / 59.4 **CARTON DIMENSIONS & WEIGHT** Height (mm/in) 830 / 32.7 Width (mm/in) 630 / 24.8 Depth (mm/in) 598 / 23.5 Gross Weight (kg/lb) 28.5 / 62.7 Container Loading (20'/40'/40'HC) 54 / - / 180

Gibson International Company 10200 David Taylor Drive Charlotte, NC 28262 U.S.A. www.gibson-intl.com

Design and specifications are subject to change without notice. Specification sheet colors may vary depending on equipment.

Gibson is a registered trademark © Electrolux Home Products, Inc. 2012 G12CD-GKFM06FGMW3-A



New

High Efficiency Top Load Washers



Your clothing will experience gentle care with Water Wave Wash Action. The two-direction tub spinning efficiently guides water and detergent through the fabrics, while fully submerging them in water.



With each load, ProFill initiates the wash program with an intense flow of water that thoroughly soaks the load and fills the tub to the appropriate level while the tub rotates before the wash program begins.

Fresh Plus Rinse Technology uses a fresh water rinse to remove residual detergent from laundry.

Gibson International Company 10200 David Taylor Drive Charlotte, NC 28262 U.S.A. www.gibson-intl.com

Design and specifications are subject to change without notice. Specification sheet colors may vary depending on equipment.

Gibson is a registered trademark © Electrolux Home Products, Inc. 2013 G13AW-MHE10BZDMW+-B



Clean Pro

A new Gibson CleanPro high-efficiency top load washer and matching electric dryer will be your best new investment.

The MHE10BZEMW and MHE10BZDMW washers operate with energy and cost-saving features and functions similar to a front load washer but have the classic top load design. The CleanPro washer senses the laundry load size and automatically determines the appropriate level of water.

The controls offer 3 additional wash options, 8 wash programs (including energy saver and bed sheets specialty cycles) and 4 water temperatures to suit your laundry cleaning needs. Model MHE10BZDMW also has dual language Arabic and English controls.

You can have peace of mind using a Gibson high-efficiency top load washer to safely clean your laundry!



The Extra Spin option extracts even more water from your laundry so that drying time can be reduced.



The Extra Rinse option provides an additional final rinse. It is ideal for washing baby clothes.



The Energy Saver program reduces energy used by lowering the water temperature, reduces water used by decreasing the water level, and removes more water to lessen drying time.



The ProAction Tub with Lifetime Warranty is durable and guaranteed to last for the life span of the washer.

The Out-of-Balance Protection System ensures quiet operation for small and extra large loads.



Specifications - High Efficiency Top Load Washers

Water Wave Wash Action 8 Wash Programs including Energy Saver

ProFill

Extra Rinse

Extra Spin

Wash Stage Indicator Lights

4 Wash/Rinse Temperature Combinations

FreshPlus Rinse Technology

Bleach Dispenser

ProAction Wash Tub with Lifetime Warranty

Out-of-Balance Protection System

Safety Lid Lock

Hot and Cold Water Fill

Arabic Language on Controls (MHE10BZDMW only)

White Color



MHE10BZEMW control panel with English



MHE10BZDMW control panel with English and Arabic

Follow the progress of your laundry load through the Wash Stage Indicator Lights located on the bottom of the control panel. The lights advise if your laundry is in sensing mode, if a garment can still be added, if it is washing, if the final spin is taking place or if the program is complete and your laundry is clean.



The MHE10 washer and matching dryer MED10 together will help reduce your time spent doing laundry.

Gibson International Company 10200 David Taylor Drive Charlotte, NC 28262 U.S.A. www.gibson-intl.com

Design and specifications are subject to change without notice. Specification sheet colors may vary depending on equipment.

Gibson is a registered trademark © Electrolux Home Products, Inc. 2013

G13AW-MHE10BZDMW+-B

MODELS	MHE10BZDMW	MHE10BZEMW
Voltage, Hz	220 - 240, 50/60	220 - 240, 50/60
Capacity (kg)	10.1	10.1
Tub Size (L/cu ft)	96 / 3.38	96 / 3.38
SYSTEM FEATURES		
Plug Type	British	British
Control Panel Language	Dual (English & Arabic)	English
Water Inlets	Hot & Cold	Hot & Cold
Lid Material	Solid Metal	Solid Metal
Dispensers	Bleach	Bleach
Leveling Legs	Yes	Yes
Attached Drain Hose	Yes	Yes
Attached Power Cord	Yes	Yes
Approvals	CB, SASO (3 Star)	CB, SASO (3 Star)
Color	White	White
UNIT DIMENSIONS & WEIGHT		
Height (mm/in)	1118 / 44	1118 / 44
Width (mm/in)	686 / 27	686 / 27
Depth (mm/in)	737 / 29	737 / 29
Weight (kg/lb)	72 / 159	72 / 159
CARTON DIMENSIONS & WEIGHT		
Height (mm/in)	1168 / 46	1168 / 46
Width (mm/in)	737 / 29	737 / 29
Depth (mm/in)	813 / 32	813 / 32
Weight (kg/lb)	78 / 171	78 / 171
Container Loading (20'/40'/40'HC)	42 / 84 / 84	42 / 84 / 84



Electric Dryers



The CleanPro Plus Size 10.1kg / 7.0 cu.ft. dryer can dry more of your laundry at one time, saving time and energy.



The Balanced Dry Systen creates an airflow pattern that allows for maximum efficiency and even drying.

The 4 Automatic Drying Cycles will help to keep your clothes looking new by preventing overdrying.

Gibson International Company 10200 David Taylor Drive Charlotte, NC 28262 U.S.A. www.gibson-intl.com

Design and specifications are subject to change without notice. Specification sheet colors may vary depending on equipment.

Gibson is a registered trademark © Electrolux Home Products, Inc. 2013 G13CD-MED10ZDMW+-B



Clean Pro

A new Gibson CleanPro electric dryer and matching high-efficiency top load washer will be your best new investment.

The durable MED10ZDMW and MED10ZEMW dryers will safely dry an extra large load of your laundry. The controls offer 3 additional options, 8 drying programs and 4 temperatures to suit your laundry cleaning needs. The

Air Dry temperature selection provides tumbling with no heat for when you need a quick fluff of an article of clothing or for delicate fabrics.

Model MED10ZDMW also has dual language Arabic and English controls.

You can have peace of mind using a Gibson dryer to safely dry your laundry!



Wrinkle Release reduces wrinkles by tumbling clothing without heat for an extended period of time.



The extra large door is reversible so that you can open it to the left or right for easy access.



The End-of-Cycle Chime can be set on the Options control so that you can be notified when the drying cycle is ready to end.



Specifications - Electric Dryer

Plus Size 10.1kg / 7.0 cu.ft. Capacity
Rotary Electronic Controls
Vented Dryer
Balanced Dry System
4 Automatic Dry Cycles
4 Timed Dry Cycles
Wrinkle Release
Drying Stage Indicator Lights
4 Temperature Options
Reversible Door
End-of-Cycle Chime
Painted Steel Drum
Arabic Language on Controls
(MED10ZDMW only)
White Color



MED10ZEMW control panel with English



MED10ZDMW control panel with English and Arabic

Follow the progress of your laundry load through the Drying Stage Indicator Lights located on the bottom of the control panel. The lights advise if the lint filter needs cleaned, if the laundry is in the drying stage, cool down or wrinkle release, or if the program is complete and your laundry is done.



The MED10 dryer and matching washer MHE10 together will help reduce your time spent doing laundry.

Gibson International Company 10200 David Taylor Drive Charlotte, NC 28262 U.S.A. www.gibson-intl.com

Design and specifications are subject to change without notice. Specification sheet colors may vary depending on equipment.

Gibson is a registered trademark © Electrolux Home Products, Inc. 2013 G13CD-MED10ZDMW+-B

MODELS	MED10ZDMW	MED10ZEMW
Voltage, Hertz	220 - 240, 50/60	220 - 240, 50/60
Drum Capacity (kg/L/cu ft)	10.1 / 198 / 7.0	10.1 / 198 / 7.0
SYSTEM FEATURES		
Vented	Yes	Yes
Plug Type	None	None
Controls	Rotary Electronic	Rotary Electronic
Control Panel Language	Dual (English & Arabic)	English
Drum Material	Steel Painted White	Steel Painted White
Door Material	Solid Metal	Solid Metal
Heating Element (Watts)	4300	4300
Tumbling Speed (rpm)	50	50
Air Flow (CFM)	200	200
Approvals	CB	СВ
Color	White	White
UNIT DIMENSIONS & WEIGHT		
Height (mm/in)	1118 / 44	1118 / 44
Width (mm/in)	686 / 27	686 / 27
Depth (mm/in)	737 / 29	737 / 29
Net Weight (kg/lb)	59 / 131	59 / 131
CARTON DIMENSIONS & WEIGH	Т	
Height (mm/in)	1168 / 46	1168 / 46
Width (mm/in)	737 / 29	737 / 29
Depth (mm/in)	807 / 31.75	807 / 31.75
Net Weight (kg/lb)	65 / 143	65 / 143

42 / 84 / 84

42 / 84 / 84

Container Loading (20'/40'/40'HC)



New

Laundry Center



Your clothing will experience gentle care with Water Wave Wash Action. The two-direction tub spinning efficiently guides water and detergent through the fabrics, while fully submerging them in water.



With each load, ProFill initiates the wash program with an intense flow of water that thoroughly soaks the load and fills the tub to the appropriate level while the tub rotates before the wash program begins.

Fresh Plus Rinse Technology uses a fresh water rinse to remove residual detergent from laundry.

Gibson International Company 10200 David Taylor Drive Charlotte, NC 28262 U.S.A. www.gibson-intl.com

Design and specifications are subject to change without notice. Specification sheet colors may vary depending on equipment.

Gibson is a registered trademark © Electrolux Home Products, Inc. 2013 G13LC-MLCE10ZEMW-A



Clean Pro

The new Gibson CleanPro high-efficiency laundry center will be your best new investment.

This American-style appliance is constructed with the washer on the bottom and the dryer on top and requires only a slim 686mm/27inch wide area. It can even fit in a closet and is ideal for condos and small apartments.

The MLCE10ZEMW operates with energy and cost-saving features and functions similar to a front load washer. It senses the


laundry load size and automatically determines the appropriate level of water needed. The controls offer 9 wash programs (including specialty cycles such as bed sheets, blankets and quick wash), 5 wash/rinse temperature combinations, 9 dry cycles (including 6 automatic cycles) and 4 temperature options for drying.

You can have peace of mind using a Gibson laundry center to safely clean your laundry!



The ProAction Tub with Lifetime Warranty is durable and guaranteed to last for the life span of the washer.

The Out-of-Balance Protection System ensures quiet operation for small and extra large loads.



The Balanced Dry System creates an airflow pattern that allows for maximum efficiency and even drying.

The 6 Automatic Drying Cycles will help to keep your clothes looking new by preventing overdrying.



Specifications - Laundry Center

10.1kg Wash and Dry Capacity **Rotary Electronic Controls Water Wave Wash Action** ProFill **9 Wash Programs** FreshPlus Rinse Technology **Bleach Dispenser Fabric Softener Dispenser ProAction Wash Tub with Lifetime Warranty** Safety Lid Lock **Hot and Cold Water Fill 5 Wash/Rinse Temperature Combinations Vented Dryer Balanced Dry System 6 Automatic Dry Cycles 3 Timed Dry Cycles 4 Temperature Options End-of-Cycle Chime White Color**

Gibson International Company 10200 David Taylor Drive Charlotte, NC 28262 U.S.A. www.gibson-intl.com

Design and specifications are subject to change without notice. Specification sheet colors may vary depending on equipment.

Gibson is a registered trademark © Electrolux Home Products, Inc. 2013

G13LC-MLCE10ZEMW-A



The Refresh drying cycle fluffs clothing that was already dried to help get rid of wrinkles. The cycle tumbles for 10 minutes with heat and then cools down for 5 minutes.

The End-of-Cycle Chime can be set on the Chime knob so that you can be notified when the drying cycle is ready to end.

If you need a smaller laundry load washed quickly, the Quick Wash specialty wash program will clean lightly soiled clothing in 25 minutes.

MODEL	MLCE10ZEMW
Voltage, Hertz	220-240, 50/60
SYSTEM FEATURES	
Plug Type	British
Controls	Rotary Electronic
Attached Drain Hose	Yes
Attached Power Cord	No
Rear Self-Leveling Legs	Yes
Approvals	CB, SASO (3 Star)
Color	White
WASHER FEATURES	
Capacity (kg)	10.1
Tub Size (L/cu ft)	93 / 3.28
Wash Programs	9
Wash/Rinse Temperature Controls	5
DRYER FEATURES	
Drum Size (kg/L/cu ft)	10.1 / 156 / 5.5
Watts	4300
Drying Programs	9
Timed Drying Programs	30, 60, 90
Temperature Options	4
UNIT DIMENSIONS & WEIGHT	
Height (mm/in)	1930 / 76
Width (mm/in)	686 / 27
Depth (mm/in)	800 / 31.5
Weight (kg/lb)	113 / 250
CARTON DIMENSIONS & WEIGHT	
Height (mm/in)	2032 / 80
Width (mm/in)	737 / 29
Depth (mm/in)	845 / 33.25
Weight (kg/lb)	125 / 275
Container Loading (20'/40'/40'HC)	18 / 42 / 42



Agitator-Style Top Load Washer

16 kg Capacity **Rotary Electronic Controls**

- 7 Wash Programs
- 4 Manual and 1 Auto Wash/Rinse **Temperature Combinations**
- 4 Manual and 1 Auto Water Level Control

Auto Wash Action Time Control **Auto Spin Level Control**

Wash Only, Rinse Only, Spin Only, Wash and Rinse Only, Wash and Spin Only, and Rinse and Spin Only

Pre-wash

Eco Rinse

Hot and Cold Water Fill

Fabric Softener and Bleach Dispensers

Safety Lid Lock

Balanced Control System

Water Level Sensor

Self-Cleaning Lint Filter

Stainless Steel Tub with Agitator

Program Status Lights

Attached Drain Hose

Attached Power Cord

White Color



Gibson International Company 10200 David Taylor Drive Charlotte, NC 28262 U.S.A. www.gibson-intl.com

Design and specifications are subject to change without notice. Specification sheet colors may vary depending on equipment.

Gibson is a registered trademark © Electrolux Home Products, Inc. 2013 G13AW-MLTU16FGAWB-A



The new Gibson top load washer model MLTU16FGAWB will wash your largest laundry loads with a capacity of 16kg. This model is designed with an agitator and has hot and cold water inlets. You can program the washer yourself using one of the four wash/rinse temperature combinations or one of the four water level options, or you can allow the washer to determine the appropriate selection for you.

The 7 wash programs include heavy duty, cottons/normal, synthetics,

delicates, bed sheets, quick wash and extra spin. You can also customize the cycle by choosing one of the six wash, spin or rinse options. Check on the status of the wash cycle through the program status lights or by looking at your laundry through the tempered

Pair the MLTU16 with its companion dryer model MKRN15FWAWB.

You can have peace of mind using a Gibson washer to clean your laundry!

adity, socions, normal, syntholiss,	
MODELS	MLTU16FGAWB
Voltage, Hertz	220, 60
Capacity (kg)	16
Tub Size (L/cu ft)	98.7 / 3.48
SYSTEM FEATURES	
Controls	Rotary Electronic
Amps	8
Spin Speed (RPM)	680
Tub Material	Stainless Steel
Leveling Legs	Yes
Plug Type	British
Approvals	IEC 60335-1, IEC 60335-2-7
Color	White
UNIT DIMENSIONS & WEIGHT	
Height (mm/in)	1084 / 43
Width (mm/in)	678 / 27
Depth (mm/in)	658 / 26
Net Weight (kg/lb)	54 / 118
CARTON DIMENSIONS & WEIGHT	
Height (mm/in)	1118 / 44
Width (mm/in)	728 / 28.7
Depth (mm/in)	705 / 27.8
Gross Weight (kg/lb)	55 / 121
Container Loading (20'/40'/40'HC)	48 / 96 / 96



Agitator-Style Top Load Washers

14 or 12.1 kg Capacity **Rotary Electronic Controls**

- **7 Wash Programs**
- 4 Manual and 1 Auto Wash/Rinse **Temperature Combinations**
- 4 Manual and 1 Auto Water Level Control

Auto Wash Action Time Control Auto Spin Level Control

Wash Only, Rinse Only, Spin Only, Wash and Rinse Only, Wash and Spin Only, and Rinse and Spin Only

Pre-wash

Eco Rinse

Hot and Cold Water Fill

Fabric Softener and Bleach Dispensers

Safety Lid Lock

Balanced Control System

Water Level Sensor

Self-Cleaning Lint Filter

Polypropylene Tub with Agitator

Program Status Lights

Attached Drain Hose

Attached Power Cord

White Color



Gibson International Company 10200 David Taylor Drive Charlotte, NC 28262 U.S.A. www.gibson-intl.com

Design and specifications are subject to change without notice. Specification sheet colors may vary depending on equipment.

Gibson is a registered trademark © Electrolux Home Products, Inc. 2013 G12AW-MLTZ14GGAWB+-C



The new Gibson top load washer models MLTZ14*GAWB and MLTZ12*GAWB will wash your largest laundry loads with a capacity of 14kg or 12.1kg. These models are designed with an agitator and have hot and cold water inlets. You can program the washer yourself using one of the four wash/rinse temperature combinations or one of the four water level options, or you can allow the washer to determine the appropriate selection for you.

The 7 wash programs include heavy duty, cottons/normal, synthetics, delicates, bed sheets, quick wash and extra spin. You can also customize the cycle by choosing one of the six wash, spin or rinse options. Check on the status of the wash cycle through the program status lights or by looking at your laundry through the tempered

You can have peace of mind using a Gibson washer to clean your laundry!

MODELS	MLTZ14*GAWB	MLTZ12*GAWB
Voltage, Hertz	*G = 220-230, 50	*G = 220-230, 50
	F = 220,60	F = 220,60
Capacity (kg)	14	12.1
Tub Size (L/cu ft)	98.7 / 3.48	97 / 3.42
SYSTEM FEATURES		
Controls	Rotary Electronic	Rotary Electronic
Amps	8	8
Spin Speed (RPM)	680	670
Tub Material	Polypropylene	Polypropylene
Leveling Legs	Yes	Yes
Plug Type	British	British
Approvals	IEC 60335-1, IEC 60335-2-7	IEC 60335-1, IEC 60335-2-7
Color	White	White
UNIT DIMENSIONS & WEIGHT		
Height (mm/in)	1068 / 42	1068 / 42
Width (mm/in)	678 / 27	678 / 27
Depth (mm/in)	658 / 26	658 / 26
Net Weight (kg/lb)	54 / 118	54 / 118
CARTON DIMENSIONS & WEIGH	IT	
Height (mm/in)	1175 / 46.3	1175 / 46.3
Width (mm/in)	749 / 29.5	749 / 29.5
Depth (mm/in)	737 / 29	737 / 29
Gross Weight (kg/lb)	56 / 123	56 / 123
Container Loading (20'/40'/40'HC) 48 / 96 / 96	48 / 96 / 96



198L / 7.0 cu.ft. Capacity
Rotary Electromechanical Controls
Vented Dryer
Humidity Sensor
3 Auto Dry Cycles
7 Timed Dry Cycles
30-80 Minute Variable Timer
Refresh Cycle
Thermostat Control
Glass Window Door
Stainless Steel Drum
Quick Clean Lint Filter
Reversible Door
Drying Rack
White Color



The new Gibson electric dryer MKRN15FWAWB has a capacity of 198 liters / 7.0 cu.ft. and can be paired with companion washer model MLTU16FGAWB.

This vented dryer has 3 auto dry cycles with a humidity sensor and 7 timed dry cycles for your convenience. The refresh cycle will fluff clothing in order to help remove wrinkles.

Container Loading (20'/40'/40'HC)

The door can be reversed to open from the left or the right depending on your needs. You can also view your laundry through the clear glass door.

You can have peace of mind using a Gibson dryer to safely dry your laundry!

21 / 45 / 90

ISO 9001 CERTIFIED FACILITY

Gibson International Company 10200 David Taylor Drive Charlotte, NC 28262 U.S.A. www.gibson-intl.com

Design and specifications are subject to change without notice. Specification sheet colors may vary depending on equipment.

Gibson is a registered trademark © Electrolux Home Products, Inc. 2013 G13CD-MKRN15FWAWB-A

MODEL	MKRN15FWAWB
Voltage, Hertz	220, 60
Drum Capacity (L/cu ft)	198 / 7.0
SYSTEM FEATURES	
Controls	Rotary Electromechanical
Amps	24
Heating Element (Watts)	5600
Tumbling Speed (rpm)	55
Air Flow (CFM)	175
Vented	Yes
Plug Type	No cord & plug
Drum Material	Stainless Steel
Door Material	Glass
Filter	Plastic
Approvals	IEC 60335-1, IEC 60335-2-11
Color	White
UNIT DIMENSIONS & WEIGHT	
Height (mm/in)	1087 / 43
Width (mm/in)	683 / 27
Depth (mm/in)	726 / 29
Net Weight (kg/lb)	50 / 110
CARTON DIMENSIONS & WEIGHT	
Height (mm/in)	1178 / 46.4
Width (mm/in)	724 / 28.5
Depth (mm/in)	775 / 30.5
Gross Weight (kg/lb)	56 / 124



170L / 6.0 cu.ft. Capacity **Rotary Electromechanical Controls Vented Dryer 3 Auto Dry Cycles 7 Timed Dry Cycles 30-80 Minute Variable Timer Refresh Cycle Thermostat Control Quick Clean Lint Filter**

Reversible Door White Color



The new Gibson electric dryer MKRR13*WAWB has a capacity of 170 liters / 6.0 cu.ft. and can be paired with companion washer models MLTZ14*GAWB or MLTZ12*GAWB.

This vented dryer has 3 auto dry cycles with thermostat control and 7 timed dry cycles for your convenience. The refresh

The door can be reversed to open from the left or the right depending on your needs.

You can have peace of mind using a Gibson dryer to safely dry your laundry!

Gibson International Company 10200 David Taylor Drive Charlotte, NC 28262 U.S.A. www.gibson-intl.com

Design and specifications are subject to change without notice. Specification sheet colors may vary depending on equipment.

Gibson is a registered trademark © Electrolux Home Products, Inc. 2013 G12CD-MKRR13GWAWB+-C

ISO 9001 CERTIFIED FACILITY

MODEL	MKRR13*WAWB
Voltage, Hertz	*G = 220-230, 50, F = 220, 60
Drum Capacity (L/cu ft)	170 / 6.0
SYSTEM FEATURES	
Controls	Rotary Electromechanical
Amps	24
Heating Element (Watts)	5600
Tumbling Speed (rpm)	55
Air Flow (CFM)	175
Vented	Yes
Plug Type	No cord & plug
Drum Material	Painted Metal
Door Material	Metal
Filter	Plastic
Approvals	IEC 60335-2, IEC 60335-2-11
Color	White
UNIT DIMENSIONS & WEIGHT	
Height (mm/in)	1090 / 43
Width (mm/in)	683 / 27
Depth (mm/in)	658 / 26
Net Weight (kg/lb)	46 / 101
CARTON DIMENSIONS & WEIGHT	
Height (mm/in)	1194 / 47
Width (mm/in)	724 / 28.5
Depth (mm/in)	724 / 28.5
Gross Weight (kg/lb)	49 / 108
Container Loading (20'/40'/40'HC)	24 / 48 / 96



Cooking





Electric Cooker

Electronic Thermostat Control
Deluxe Electronic Clock with Timer
76cm Wide
Ceramic Glass Cooktop
4 Elements
Cooktop Hot Surface Indicator Light
Self Clean Oven
Oven-Top High Broiler
Delay Start
Preheat
2 Adjustable Oven Racks with
5 Rack Positions
Interior Oven Light

5 Rack Positions
Interior Oven Light
Glass Oven Door with Window
Towel Bar Oven Door Handle
Bottom Storage Drawer
Stainless Steel/Black or White Color





Cooking and baking is simple and safe with a Gibson American-style electric cooker. The rear control panel has Deluxe Electronic Cooking Controls with an electronic clock with timer, cooktop controls, oven thermostat, and cooktop hot surface indicator light. The location of the control panel puts it out of reach for small children.

The smooth Ceramic Glass Cooktop is easy to clean up spills. The Self-Cleaning Oven takes away the oven cleaning chore.

Program the Delay Start to begin baking in the oven at a later time of the day. The

Preheat function alerts you when the oven has reached the temperature you selected.

The 2 Adjustable Oven Racks can be placed in any of the 5 rack positions to suit your baking and broiling needs.

Depending on your kitchen design, choose from a white model or a stainless steel model with black accents.

You can have peace of mind preparing your meals with a Gibson electric cooker!

ISO 9001

Gibson International Company 10200 David Taylor Drive Charlotte, NC 28262 U.S.A. www.gibson-intl.com

Design and specifications are subject to change without notice. Specification sheet colors may vary depending on equipment.

Gibson is a registered trademark © Electrolux Home Products, Inc. 2012 G12RE-MFF366KC-A

MODEL		MFF366K
Voltage, He	rtz	220, 50
_		Single Phase
SYSTEM FE	ATURES	_
Cooktop Ty	ре	Smoothtop
Burners Wa	tts	2 x 2500
		2 x 1200
Oven (Watt	s)	2600
Broiler (Wat	ts)	3000
Self Clean C)ven	Yes
Color		Stainless Steel with Black(C),
		White(W)
UNIT DIME	NSIONS	
Height (mm	n/in)	1212/ 47.7
Width (mm	/in)	759 / 29.9
Depth (mm	/in)	654 / 25.7
Net Weight	(kg/lb)	68 / 150
CARTON D	IMENSIONS & WEIGHT	
Height (mm	n/in)	1245 / 49
Width (mm	/in)	800 / 31.5
Depth (mm	/in)	762 / 30
Gross Weigh	•	79 / 175
Container L	oading (20' / 40' / 40'HC)	21 / 42 / 84
	= :	



New

Electric Cookers MNE176

Electronic Thermostat Control
Electronic Clock with Timer
76cm Wide
Ceramic Glass Cooktop
Cooktop Hot Surface Indicator Light
Element On Indicator Light
Manual Clean Oven
Oven-Top High Broiler
2 Adjustable Oven Racks with
5 Rack Positions
Interior Oven Light
Glass Oven Door with Window
Towel Bar Oven Door Handle
Bottom Storage Drawer
Stainless Steel/Black or White Color



ISO 9001 CERTIFIED FACILITY

Gibson International Company 10200 David Taylor Drive Charlotte, NC 28262 U.S.A. www.gibson-intl.com

Design and specifications are subject to change without notice. Specification sheet colors may vary depending on equipment.

Gibson is a registered trademark © Electrolux Home Products, Inc. 2013

G13RE-MNE176CWPS+-A





Cooking and baking are simple and safe with a Gibson American-style electric cooker. The rear control panel has an electronic clock with timer, cooktop controls, oven thermostat, and element on and cooktop hot surface indicator lights. The smooth ceramic glass cooktop makes it easy to clean up spills.

The location of the control panel puts it out of reach for small children. The 2 adjustable oven racks can be placed in any of the 5 rack positions to suit your baking and broiling needs.

You can have peace of mind preparing your meals with a Gibson electric cooker!

MODEL	MNE176CWPS	MNE176WWPW
Voltage, Hertz	220, 50	230/400, 50
SYSTEM FEATURES	,	,
Cooktop Type	Ceramic Glass	Ceramic Glass
	Smooth Top	Smooth Top
Burners Watts	2 x 1200	2 x 1102
	1 x 2200	1 x 2012
	1 x 2500	1 x 2296
Oven Watts	2600	2388
Broiler Watts	3000	2755
Dual Radiant Baking System	Yes	Yes
Color	Black on Stainless	White on White
Approvals	UL/CSA	UL/CSA
UNIT DIMENSIONS & WEIGHT		
Height (mm/in)	1212 / 47.7	1212 / 47.7
Width (mm/in)	759 / 29.9	759 / 29.9
Depth (mm/in)	654 / 25.7	654 / 25.7
Net Weight (kg/lb)	60.3 / 133	62.6 / 138
CARTON DIMENSIONS & WEIGHT		
Height (mm/in)	1245 / 50	1245 / 50
Width (mm/in)	800 / 32	800 / 32
Depth (mm/in)	762 / 30	762 / 30
Gross Weight (kg/lb)	68 / 150	70.3 / 155
Container Loading (20' / 40' / 40'HC)	21 / 42 / 84	21 / 42 / 84



New

Electric Cookers MNE276DW

Electronic Thermostat Control
Electronic Clock with Timer
76cm Wide
Ceramic Glass Cooktop
Cooktop Hot Surface Indicator Light
Element On Indicator Light
Manual Clean Oven
Oven-Top High Broiler
2 Adjustable Oven Racks with
5 Rack Positions
Interior Oven Light
Glass Oven Door with Window
Towel Bar Oven Door Handle
Bottom Storage Drawer
Stainless Steel/Black or White Color



ISO 9001

Gibson International Company 10200 David Taylor Drive Charlotte, NC 28262 U.S.A. www.gibson-intl.com

Design and specifications are subject to change without notice. Specification sheet colors may vary depending on equipment.

Gibson is a registered trademark © Electrolux Home Products, Inc. 2013

G13RE-MNE276DWPW+-B





Cooking and baking are simple and safe with a Gibson American-style electric cooker. The rear control panel has an electronic clock with timer, cooktop controls, oven thermostat, and element on and cooktop hot surface indicator lights. The smooth ceramic glass cooktop makes it easy to clean up spills.

The location of the control panel puts it out of reach for small children. The 2 adjustable oven racks can be placed in any of the 5 rack positions to suit your baking and broiling needs.

You can have peace of mind preparing your meals with a Gibson electric cooker!

MODELS	MNE276DWPW	MNE276DWPS
Voltage, Hertz	220, 60 (Single Phase)	220, 60 (Single Phase)
SYSTEM FEATURES		
Cooktop Type	Smoothtop	Smoothtop
Burners Watts	1 x 2500 / 1875	1 x 2500 / 1875
	3 x 1200 / 900	3 x 1200 / 900
Oven Watts	2600 / 1950	2600 / 1950
Broiler Watts	3000 / 2250	3000 / 2250
Dual Radiant Baking System	Yes	Yes
Color	White	Stainless Steel
UNIT DIMENSIONS & WEIGHT		
Height (mm/in)	1212 / 47.7	1212 / 47.7
Width (mm/in)	759 / 29.9	759 / 29.9
Depth (mm/in)	654 / 25.7	654 / 25.7
Net Weight (kg/lb)	60 / 133	60 / 133
CARTON DIMENSIONS & WEIGHT		
Height (mm/in)	1263.6 / 49.75	1263.6 / 49.75
Width (mm/in)	806.4 / 31.75	806.4 / 31.75
Depth (mm/in)	755.7 / 29.75	755.7 / 29.75
Gross Weight (kg/lb)	68 / 150	68 / 150
Container Loading (20' / 40' / 40'HC) 21 / 42 / 84	21 / 42 / 84



Electric Cooker MFF3015PW

Electronic Clock with Timer Self Clean Oven 76cm Wide **4 Coil Elements Chrome Drip Bowls Cooktop Indicator Lights Preheat Oven-Top High Broiler Broiler Pan** 2 Adjustable Oven Racks with **6 Rack Positions Interior Oven Light Glass Oven Door with Window Towel Bar Oven Door Handle Bottom Storage Drawer White Color**

Electronic Thermostat Control



ISO 9001 CERTIFIED FACILITY

Gibson International Company 10200 David Taylor Drive Charlotte, NC 28262 U.S.A. www.gibson-intl.com

Design and specifications are subject to change without notice. Specification sheet colors may vary depending on equipment.

Gibson is a registered trademark © Electrolux Home Products, Inc. 2013

G13RE-MFF3015PW-A



Cooking and baking are simple and safe with a Gibson American-style electric cooker. The rear control panel has electronic cooking controls with an electronic clock with timer, cooktop controls, oven thermostat, and cooktop indicator lights. The location of the control panel puts it out of reach for small children.

The preheat indicator is lit when the oven reaches the temperature that you

selected. The 2 adjustable oven racks can be placed in any of the 6 rack positions to suit your baking and broiling needs. The self clean feature takes away the oven cleaning chore by doing the work for you.

You can have peace of mind preparing your meals with a Gibson electric cooker!

MODEL	MFF3015PW
Voltage, Hertz	220, 60
	Single Phase
SYSTEM FEATURES	
Cooktop Type	Coil
Burners Watts	2 x 2100 / 1575
	2 x 1250 / 938
Oven Watts	2600 / 1950
Broiler Watts	3000 / 2250
Self Clean Oven	Yes
Dual Radiant Baking System	Yes
Color	White
UNIT DIMENSIONS & WEIGHT	
Height (mm/in)	1212 / 47.7
Width (mm/in)	759 / 29.9
Depth (mm/in)	654 / 25.7
Net Weight (kg/lb)	63 / 139
CARTON DIMENSIONS & WEIGHT	
Height (mm/in)	1245 / 49
Width (mm/in)	800 / 31.5
Depth (mm/in)	762 / 30.0
Gross Weight (kg/lb)	71 / 156
Container Loading (20'/40'/40'HC)	21 / 42 / 84



Electric Cooker

Electronic Thermostat Control Electronic Clock with Timer 76cm Wide 4 Coil Elements Chrome Drip Bowls Cooktop Hot Surface Indicator Light Easy-to-Clean Lift-Up Cooktop Conventional Clean Oven Oven-Top High Broiler Broiler Pan 2 Adjustable Oven Racks with 5 Rack Positions Interior Oven Light Glass Oven Door with Window Towel Bar Oven Door Handle **Bottom Storage Drawer** White Color



Cooking and baking is simple and safe with a Gibson American-style electric cooker. The rear control panel has new electronic cooking controls with an electronic clock with timer, cooktop controls, oven thermostat, and cooktop hot surface indicator light. The location of the control panel puts it out of reach for small children.

The oven door and storage drawer are designed with new easy-to-grasp curved handles.

The 2 adjustable oven racks can be placed in any of the 5 rack positions to suit your baking and broiling needs. The conventional clean oven requires only periodic cleaning with oven cleaner.

You can have peace of mind preparing your meals with a Gibson electric cooker!

ISO 9001 CERTIFIED FACILITY

Gibson International Company 10200 David Taylor Drive Charlotte, NC 28262 U.S.A. www.gibson-intl.com

Design and specifications are subject to change without notice. Specification sheet colors may vary depending on equipment.

Gibson is a registered trademark © Electrolux Home Products, Inc. 2012 G12RE-MFF312HS-A

MODFI	MFF312HS
Voltage, Hertz	220, 50
: :::::g=, : : : :	Single Phase
SYSTEM FEATURES	J
Cooktop Type	Coil Elements
Burners Watts	2 x 2100
	2 x 1250
Oven (Watts)	2185
Broiler (Watts)	2551
Self Clean Oven	No
Color	White
UNIT DIMENSIONS	
Height (mm/in)	1162 / 45.7
Width (mm/in)	759 / 29.9
Depth (mm/in)	654 / 25.7
Net Weight (kg/lb)	63 / 139
CARTON DIMENSIONS & WEIGHT	
Height (mm/in)	1245 / 49
Width (mm/in)	800 / 31.5
Depth (mm/in)	762 / 30
Gross Weight (kg/lb)	77 / 170
Container Loading (20' / 40' / 40'HC)	21 / 42 / 84



New

Electric Cooker MNEA76DWPW

Manual Clean Oven
76cm Wide
4 Coil Elements
Chrome Drip Bowls
Cooktop Indicator Light
Oven Indicator Light
Oven-Top High Broiler
Broiler Pan
2 Adjustable Oven Racks with
5 Rack Positions
Interior Oven Light
Glass Oven Door with Window
Towel Bar Oven Door Handle
Bottom Storage Drawer
White Color



Cooking and baking are simple and safe with a Gibson American-style electric cooker. The rear control panel has controls for the cooktop and oven along with cooktop and oven indicator lights. The location of the control panel puts it out of reach for small children.

The 2 adjustable oven racks can be placed in any of the 5 rack positions to suit your baking and broiling needs.

You can have peace of mind preparing your meals with a Gibson electric cooker!

ISO 9001 CERTIFIED FACILITY

Gibson International Company 10200 David Taylor Drive Charlotte, NC 28262 U.S.A. www.gibson-intl.com

Design and specifications are subject to change without notice. Specification sheet colors may vary depending on equipment.

Gibson is a registered trademark © Electrolux Home Products, Inc. 2013

G13RE-MNEA76DWPW-A

MODEL	MNEA76DWPW
Voltage, Hertz	220, 60
SYSTEM FEATURES	,
Cooktop Type	Coil
Burners Watts	2 x 2100 / 1575
	2 x 1250 / 938
Oven Watts	2600 / 1950
Broiler Watts	3000 / 2250
Manual Clean Oven	Yes
Dual Radiant Baking System	Yes
Color	White
UNIT DIMENSIONS & WEIGHT	
Height (mm/in)	1212 / 47.7
Width (mm/in)	759 / 29.9
Depth (mm/in)	654 / 25.7
Net Weight (kg/lb)	57.6 / 127
CARTON DIMENSIONS & WEIGHT	
Height (mm/in)	1244.6 / 49
Width (mm/in)	800 / 31.5
Depth (mm/in)	762 / 30.0
Gross Weight (kg/lb)	65 / 144
Container Loading (20'/40'/40'HC)	21 / 42 / 84



Chimney / Wall Cooker Hoods

GHCGT985MS
90cm Wide
Stainless Steel and Glass
3-Speed Fan
2 Halogen Lights
800 m³/hr Air Flow
Washable Metal Cassette Filter
Optional Charcoal Filter*
Thermal Overload Cut-Off
Single Motor

GHCT985MS/W
90cm Wide
Stainless Steel or White
3-Speed Fan
2 Lights
800 m³/hr Air Flow
3 Washable Metal Cassette Filters
Optional Charcoal Filter*
Thermal Overload Cut-Off
Single Motor

GHCT955MS
90cm Wide
Stainless Steel
3-Speed Fan
2 Lights
550 m³/hr Air Flow
3 Washable Metal Cassette Filters
Optional Charcoal Filter*
Thermal Overload Cut-Off
Single Motor

ISO 9001 CERTIFIED FACILITY

Gibson International Company 10200 David Taylor Drive Charlotte, NC 28262 U.S.A. www.gibson-intl.com

Design and specifications are subject to change without notice. Specification sheet colors may vary depending on equipment.

Gibson is a registered trademark © Electrolux Home Products, Inc. 2012

G12CH-GHCGT985MS+-A



GHCT685MS/W
60cm Wide
Stainless Steel or White
3-Speed Fan
2 Lights
800 m³/hr Air Flow
2 Washable Metal Cassette Filters
Optional Charcoal Filter*
Thermal Overload Cut-Off
Single Motor

GHCT655MS
60cm Wide
Stainless Steel
3-Speed Fan
2 Lights
550 m³/hr Air Flow
2 Washable Metal Cassette Filters
Optional Charcoal Filter*
Thermal Overload Cut-Off
Single Motor

MODELS*	GHCGT985MS	GHCT985M+	GHCT955MS	GHCT685M+	GHCT655MS
Voltage, Hertz	220-240, 50	220-240, 50	220-240, 50	220-240, 50	220-240, 50
Style / Mounting	Chimney / Wall	Chimney / Wall	Chimney / Wall	Chimney / Wall	Chimney / Wall
Approvals**	CE, RoHS	CE, RoHS	CE, RoHS	CE, RoHS	CE, RoHS
Color	Stainless Steel	White or Stainless Steel	Stainless Steel	White or Stainless Steel	Stainless Steel
FLUEING					
Duct Diameter (mm)	120	125	125	125	125
Duct Position	Top	Top	Тор	Top	Тор
UNIT DIMENSIONS & WEIGHT					
Overall Body Height (mm/in)	110 / 4.3	230 / 9.1	230 / 9.1	230 / 9.1	230 / 9.1
Width (mm/in)	900 / 35.4	898 / 35.4	898 / 35.4	598 / 23.5	598 / 23.5
Depth (mm/in)	500 / 19.7	500 / 19.7	500 / 19.7	500 / 19.7	500 / 19.7
Net Weight (kg/lb)	17.8 / 39.2	11.25 / 24.8	11.25 / 24.8	9.25 / 20.4	9 / 19.8
CARTON DIMENSIONS & WEIGHT					
Body Height (mm/in)	600 / 23.6	230 / 9.1	230 / 9.1	230 / 9.1	230 9.1
Width (mm/in)	900 / 35.4	900 / 35.4	900 / 35.4	600 / 23.6	600 / 23.6
Depth (mm/in)	500 / 19.7	500 / 19.7	500 / 19.7	500 / 19.7	500 / 19.7
Gross Weight (kg/lb)	20.3 / 44.8	13.55 / 29.9	13.55 / 29.9	11.1 / 24.5	10.85 / 23.9
Container Loading (20'/40'/40'HC)	128 / 288 / 312	162 / 330 / 370	162 / 330 / 370	234 / 485 / 580	234 / 485 / 580

Replace the "M" with a "C" in the model number for the addition of charcoal filters.

+ Add "S" for stainless steel and "W" for white.

 $^{^{\}star\star}$ Add an "R" to the end of the model number for the RoHS approved model.



Undercabinet Cooker Hoods

GHU2CT935MS

90cm Wide

Stainless Steel

3-Speed Fan

2 Lights

320 m³/hr Air Flow

3 Washable Metal Cassette Filters

Optional Charcoal Filter*

Thermal Overload Cut-Off

2 Motors

GHU2CT635MS

60cm Wide

Stainless Steel

3-Speed Fan

2 Lights

320 m³/hr Air Flow

2 Washable Metal Cassette Filters

Optional Charcoal Filter*

Thermal Overload Cut-Off

2 Motors

GHU2T935MS

90cm Wide

Stainless Steel

3-Speed Fan

2 Lights

320 m³/hr Air Flow

1 Metal Filter

Optional Charcoal Filter*

Thermal Overload Cut-Off

2 Motors

ISO 9001

Gibson International Company 10200 David Taylor Drive Charlotte, NC 28262 U.S.A. www.gibson-intl.com

Design and specifications are subject to change without notice. Specification sheet colors may vary depending on equipment.

Gibson is a registered trademark © Electrolux Home Products, Inc. 2012

G12CH-GHU2CT935MS+-A



GHU2CT635MS



GHU2T635MS / GHU2T625MS

GHU2T635MS 60cm Wide Stainless Steel 3-Speed Fan 2 Lights 320 m³/hr Air Flow 1 Metal Filter

Optional Charcoal Filter* Thermal Overload Cut-Off 2 Motors

GHU2T625MS 60cm Wide Stainless Steel 3-Speed Fan 2 Lights 280 m³/hr Air Flow 1 Metal Filter Optional Charcoal Filter* Thermal Overload Cut-Off

Single Motor

ſ					
MODELS*	GHU2CT935MS	GHU2CT635MS	GHU2T935MS	GHU2T635MS	GHU2T625MS
Voltage, Hertz	220-240, 50	220-240, 50	220-240, 50	220-240, 50	220-240, 50
Style / Mounting	Undercabinet	Undercabinet	Undercabinet	Undercabinet	Undercabinet
Approvals**	CE, RoHS	CE, RoHS	CE, RoHS	CE, RoHS	CE, RoHS
Color	Stainless Steel	Stainless Steel	Stainless Steel	Stainless Steel	Stainless Steel
FLUEING					
Duct Diameter (mm)	120	120	120	120	120
Duct Position	Rear and Top	Rear and Top	Rear and Top	Rear and Top	Rear and Top
UNIT DIMENSIONS & WEIGHT					
Overall Body Height (mm/in)	140 / 5.5	140 / 5.5	140 / 5.5	140 / 5.5	140 / 5.5
Width (mm/in)	900 / 35.4	600 / 23.6	900 / 35.4	600 / 23.6	600 / 23.6
Depth (mm/in)	495 / 19.5	495 / 19.5	495 / 19.5	495 / 19.5	495 / 19.5
Net Weight (kg/lb)	9.55 / 21.1	7.55 / 16.6	10.05 / 22.2	7.85 / 17.3	6.4 / 14.1
CARTON DIMENSIONS & WEIGH	Γ				
Overall Body Height (mm/in)	175 / 6.9	180 / 7.1	175 / 6.9	180 / 7.1	180 / 7.1
Width (mm/in)	940 / 37.0	640 / 25.2	940 / 37.0	640 / 25.2	640 / 25.2
Depth (mm/in)	535 / 21.1	540 / 21.3	535 / 21.1	540 / 21.3	540 / 21.3
Gross Weight (kg/lb)	10.75 / 23.7	8.85 / 19.5	11.25 / 24.8	9.15 / 20.2	7.7 / 17.0
Container Loading (20'/40'/40'HC)	320 / 650 / 730	500 / 1000 / 1170	320 / 650 / 730	500 / 1000 / 1170	500 / 1000 / 1170
(

^{*} Replace the "M" with a "C" in the model number for the addition of charcoal filters. ** Add an "R" to the end of the model number for the RoHS approved model.



Undercabinet Cooker Hoods

GHU1T935MP/GHU1T935MW

90cm Wide

Stainless Steel Front and Sides with Grey Cabinet or White Color

3-Speed Fan

2 Lights

320 m³/hr Air Flow

1 Metal Filter

Optional Charcoal Filter**

Thermal Overload Cut-Off 2-125 Watt Motors



GHU1T625MW shown

GHU1T635MP

60cm Wide

Stainless Steel Front and Sides with Grey Cabinet

3-Speed Fan

2 Lights

320 m³/hr Air Flow

1 Metal Filter

Optional Charcoal Filter**

Thermal Overload Cut-Off

2-125 Watt Motors

GHU1T625MP/GHU1T625MW

60cm Wide

Stainless Steel Front and Sides with Grey Cabinet or White Color

3-Speed Fan

1 Light

280 m³/hr Air Flow

1 Metal Filter

Optional Charcoal Filter**

Thermal Overload Cut-Off

1-125 Watt Motor

ISO 9001 CERTIFIED FACILITY

Gibson International Company 10200 David Taylor Drive Charlotte, NC 28262 U.S.A. www.gibson-intl.com

Design and specifications are subject to change without notice. Specification sheet colors may vary depending on equipment.

Gibson is a registered trademark © Electrolux Home Products, Inc. 2012

G12CH-GHU1T935MP+-A

MODELS	GHU1T935MP	GHU1T935MW	GHU1T635MP	GHU1T625MP	GHU1T625MW
Voltage, Hertz	220-240, 50	220-240, 50	220-240, 50	220-240, 50	220-240, 50
Style / Mounting	Undercabinet	Undercabinet	Undercabinet	Undercabinet	Undercabinet
Approvals*	CE, RoHS	CE, RoHS	CE, RoHS	CE, RoHS	CE, RoHS
Color	Stainless Steel Front/Grey Cabinet	White	Stainless Steel Front/Grey Cabinet	Stainless Steel Front/Grey Cabinet	White
FLUEING					
Duct Diameter (mm/in)	120 / 4.7	120 / 4.7	120 / 4.7	120 / 4.7	120 / 4.7
Duct Position	Rear or Top	Rear or Top	Rear or Top	Rear or Top	Rear or Top
UNIT DIMENSIONS & WEIGHT					
Body Height (mm/in)	150 / 5.9	150 / 5.9	150 / 5.9	150 / 5.9	150 / 5.9
Width (mm/in)	900 / 35.4	900 / 35.4	600 / 23.6	600 / 23.6	600 / 23.6
Depth (mm/in)	510 / 20.1	510 / 20.1	510 / 20.1	510 / 20.1	510 / 20.1
Net Weight (kg/lb)	11.5	11.5	8.6	7.16	7.16
UNIT DIMENSIONS & WEIGHT					
Body Height (mm/in)	150 / 7.5	150 / 7.5	150 / 7.5	150 / 7.5	150 / 7.5
Width (mm/in)	945 / 37.2	945 / 37.2	945 / 37.2	945 / 37.2	945 / 37.2
Depth (mm/in)	520 / 20.5	520 / 20.5	520 / 20.5	520 / 20.5	520 / 20.5
Gross Weight (kg/lb)	12.7 / 28.0	12.7 / 28.0	9.55 / 21.1	8.12 / 17.9	8.12 / 17.9
Container Loading (20'/40'/40'HC)	325 / 650 / 750	325 / 650 / 750	460 / 960 / 1115	460 / 960 / 1115	460 / 960 / 1115

 $^{^{\}star}$ Add an "R" to the end of the model number for the RoHS approved model.

^{**} Replace the "M" with a "C" in the model number for the addition of charcoal filters.



Undercabinet Cooker Hoods

GEUN76FGA*G

76cm Wide

Stainless Steel, Silver or White Color*

3-Speed Fan

2 Incandescent Lights

380 m³/hr Air Flow

3 Five-Layer Metal Cassette Filters

2 Charcoal Filters

Thermal Overload Cut-Off

2 Motors

Glass Shield

Undercabinet Installation

Recirculating or Ducted Vent

GEUL76FGA*G

76cm Wide

Stainless Steel, Silver or White Color*

3-Speed Fan

2 Incandescent Lights

250 m³/hr Air Flow

3 Five-Layer Metal Cassette Filters

1 Charcoal Filter

Thermal Overload Cut-Off

1 Motor

Glass Shield

Undercabinet Installation

Recirculating or Ducted Vent



ISO 9001

Gibson International Company 10200 David Taylor Drive Charlotte, NC 28262 U.S.A. www.gibson-intl.com

Design and specifications are subject to change without notice. Specification sheet colors may vary depending on equipment.

Gibson is a registered trademark © Electrolux Home Products, Inc. 2013

G13CH-GEUN76FGA+-B





Make cooking even more enjoyable with the help of a Gibson cooker hood. These new 76cm wide models are designed for use in a kitchen with a 76cm American-style cooker. They are available with one or two motors and your choice of white, silver or stainless steel.

Unpleasant exhaust and cooking aromas will be efficiently removed from the air. Each model is built with one or two charcoal filters that can easily be replaced. The three metal cassette filters are constructed with five layers for efficient filtration. The cassette filters are also easy to remove and clean and are dishwasher safe.

The controls are located on the front panel and include a power-on indicator light and buttons for the lights, speed control and fan speeds. The glass shield, which is attached to the front panel, blocks the air suction from coming in contact with the chef. All models have two lights that help to brightly illuminate the cooking surface below.

For your safety, the thermal overload cut-off function prevents the cooker hood from overheating. You can have peace of mind using a Gibson cooker hood!





MODELS GEUL76FGA*Q GEUN76FGA*Q Voltage, Hz** 220-240, 60 220-240, 60 Size (mm/in) 760 / 30 760 / 30 Style / Mounting Undercabinet Undercabinet StySTEM FEATURES Undercabinet Fan Type Centrifugal Centrifugal Number of Motors/Fans 1 2 Fan Speeds 3 3 Motor Wattage (W) 1 x 125W 2x 125W Safety Thermal Overload Cut-off Thermal Overload Cut-off Lights 2 x 40W Incandescent 2 x 40W Incandescent Filters 5 layer cassette filters 5 layer cassette filters Number of Filters 3 3 Charcoal Filter 1 2 Recirculating Yes Yes Air Flow (m3/hr) 250 380 Noise Level - High/Low (db) 56 / 52 65 / 58 Cable Included Yes Yes Plug Included No No Color* Stainless Steel(S), Stainless Steel(S),			
Size (mm/in) 760 / 30 760 / 30 Style / Mounting Undercabinet SYSTEM FEATURES Fan Type Centrifugal Centrifugal Number of Motors/Fans 1 2 Fan Speeds 3 3 Motor Wattage (W) 1 x 125W 2x 125W Safety Thermal Overload Cut-off Thermal Overload Cut-off Lights 2 x 40W Incandescent 2 x 40W Incandescent Filters 5 layer cassette filters 5 layer cassette filters Number of Filters 3 3 3 Charcoal Filter 1 2 2 40W Incandescent Filters 5 layer cassette filters 5 layer cassette filters 5 layer cassette filters Number of Filters 3 3 3 Charcoal Filter 1 2 2 40W Incandescent Filters 1 2 40W Incandescent 2 x 40W Incandescent Filters 1 2 2 x 40W Incandescent 2 x 40W Incandescent	MODELS	GEUL76FGA*Q	GEUN76FGA*Q
Style / Mounting Undercabinet Undercabinet SYSTEM FEATURES Fan Type Centrifugal Centrifugal Number of Motors/Fans 1 2 2 7 3 4	Voltage, Hz**	220-240, 60	220-240, 60
SYSTEM FEATURES Fan Type Centrifugal Centrifugal Number of Motors/Fans 1 2 Fan Speeds 3 3 Motor Wattage (W) 1 x 125W 2x 125W Safety Thermal Overload Cut-off Thermal Overload Cut-off Lights 2 x 40W Incandescent 2 x 40W Incandescent Filters 3 3 Number of Filters 3 3 Charcoal Filter 1 2 Recirculating Yes Yes Air Flow (m3/hr) 250 380 Noise Level - High/Low (db) 56 / 52 65 / 58 Cable Included Yes Yes Plug Included No No Approvals CE, SASO CE, SASO Color* Stainless Steel(S), Silver(V), White(W) Silver(V), White(W) FUEUING Rear and Top Rear and Top Puct Diameter (mm/in) 758/29.8 758/29.8 Overall Width (mm/in) 495 / 19.5 495 / 19.5 Overall Body Height (mm/i	Size (mm/in)	760 / 30	760 / 30
Fan Type Centrifugal Centrifugal Number of Motors/Fans 1 2 Fan Speeds 3 3 Motor Wattage (W) 1 x 125W 2 x 125W Safety Thermal Overload Cut-off Thermal Overload Cut-off Lights 2 x 40W Incandescent 2 x 40W Incandescent Filters 5 layer cassette filters 5 layer cassette filters Number of Filters 3 3 Charcoal Filter 1 2 Recirculating Yes Yes Air Flow (m3/hr) 250 380 Noise Level - High/Low (db) 56 / 52 65 / 58 Cable Included Yes Yes Plug Included No No Approvals CE, SASO CE, SASO Color* Stainless Steel(S), Silver(V), White(W) Silver(V), White(W) FLUEING Duct Diameter (mm/in) 120 / 4.7 120 / 4.7 Duct Position Rear and Top Rear and Top Williameter (mm/in) 758 / 29.8 <td< td=""><td>Style / Mounting</td><td>Undercabinet</td><td>Undercabinet</td></td<>	Style / Mounting	Undercabinet	Undercabinet
Number of Motors/Fans 1 2 Fan Speeds 3 3 Motor Wattage (W) 1 x 125W 2x 125W Safety Thermal Overload Cut-off Thermal Overload Cut-off Lights 2 x 40W Incandescent 2 x 40W Incandescent Lights 5 layer cassette filters 5 layer cassette filters Number of Filters 3 3 Charcoal Filter 1 2 Recirculating Yes Yes Air Flow (m3/hr) 250 380 Noise Level - High/Low (db) 56/52 65/58 Cable Included Yes Yes Plug Included No No Approvals CE, SASO CE, SASO Color* Stainless Steel(S), Silver(V), White(W) Silver(V), White(W) FLUEING Duct Diameter (mm/in) 120/4.7 120/4.7 Duct Position Rear and Top Rear and Top WITD IMENSIONS & WEIGHT Overall Width (mm/in) 758/29.8 758/29.8 Overall Bod	SYSTEM FEATURES		
Fan Speeds 3 3 Motor Wattage (W) 1 x 125W 2x 125W Safety Thermal Overload Cut-off Thermal Overload Cut-off Lights 2 x 40W Incandescent 2 x 40W Incandescent Filters 5 layer cassette filters 5 layer cassette filters Number of Filters 3 3 3 Charcoal Filter 1 2 2 Recirculating Yes Yes Yes Air Flow (m3/hr) 250 380 380 Noise Level - High/Low (db) 56 / 52 65 / 58 65 / 58 Cable Included Yes Yes Yes Plug Included No Stainless Steel(S), Stainless Steel(S), Stainless Steel(S), Stilver(V), White(W) Stainless Steel(S), Stainles	Fan Type	Centrifugal	Centrifugal
Motor Wattage (W) 1 x 125W 2x 125W Safety Thermal Overload Cut-off Thermal Overload Cut-off Lights 2 x 40W Incandescent 2 x 40W Incandescent Filters 5 layer cassette filters 5 layer cassette filters Number of Filters 3 3 Charcoal Filter 1 2 Recirculating Yes Yes Air Flow (m3/hr) 250 380 Noise Level - High/Low (db) 56 / 52 65 / 58 Cable Included Yes Yes Plug Included No No Approvals CE, SASO CE, SASO Color* Stainless Steel(S), Silver(V), White(W) Silver(V), White(W) FLUEING Duct Diameter (mm/in) 120 / 4.7 120 / 4.7 Duct Position Rear and Top Rear and Top Until DIMENSIONS & WEIGHT Verall Width (mm/in) 758 / 29.8 758/29.8 Overall Body Height (mm/in) 495 / 19.5 495 / 19.5 Overall Width (mm/in) 802 / 31.6 802 / 31.6 <td>Number of Motors/Fans</td> <td>1</td> <td>2</td>	Number of Motors/Fans	1	2
Safety Thermal Overload Cut-off Thermal Overload Cut-off Lights 2 x 40W Incandescent 2 x 40W Incandescent Filters 5 layer cassette filters 5 layer cassette filters Number of Filters 3 3 Charcoal Filter 1 2 Recirculating Yes Yes Air Flow (m3/hr) 250 380 Noise Level - High/Low (db) 56 / 52 65 / 58 Cable Included Yes Yes Plug Included No No Approvals CE, SASO CE, SASO Color* Stainless Steel(S), Silver(V), White(W) Silver(V), White(W) FLUEING Duct Diameter (mm/in) 120 / 4.7 120 / 4.7 Duct Position Rear and Top Rear and Top UNIT DIMENSIONS & WEIGHT Verall Width (mm/in) 758 / 29.8 758/29.8 Overall Depth (mm/in) 495 / 19.5 495 / 19.5 Overall Body Height (mm/in) 140 / 5.5 140 / 5.5 Net Weight (kg/lb) 7.4 / 16.3 8.3 / 18.3 CARTO	Fan Speeds	3	3
Lights 2 x 40W Incandescent 2 x 40W Incandescent Filters 5 layer cassette filters 5 layer cassette filters Number of Filters 3 3 Charcoal Filter 1 2 Recirculating Yes Yes Air Flow (m3/hr) 250 380 Noise Level - High/Low (db) 56 / 52 65 / 58 Cable Included Yes Yes Plug Included No No Approvals CE, SASO CE, SASO Color* Stainless Steel(S), Stainless Steel(S), Silver(V), White(W) Silver(V), White(W) FLUEING Duct Diameter (mm/in) 120 / 4.7 120 / 4.7 Duct Position Rear and Top Rear and Top UNIT DIMENSIONS & WEIGHT Overall Width (mm/in) 495 / 19.5 495 / 19.5 Overall Body Height (mm/in) 140 / 5.5 140 / 5.5 Net Weight (kg/lb) 7.4 / 16.3 8.3 / 18.3 CARTON DIMENSIONS & WEIGHT Overall Body Height (mm/in) 802 / 31.6 802 / 31.6 <td>Motor Wattage (W)</td> <td>1 x 125W</td> <td>2x 125W</td>	Motor Wattage (W)	1 x 125W	2x 125W
Filters 5 layer cassette filters Number of Filters 3 3 Charcoal Filter 1 2 Recirculating Yes Yes Air Flow (m3/hr) 250 380 Noise Level - High/Low (db) 56 / 52 65 / 58 Cable Included Yes Yes Plug Included No No Approvals CE, SASO CE, SASO Color* Stainless Steel(S), Silver(V), White(W) Silver(V), White(W) FLUEING Duct Diameter (mm/in) 120 / 4.7 120 / 4.7 Duct Position Rear and Top Rear and Top UNIT DIMENSIONS & WEIGHT Overall Width (mm/in) 495 / 19.5 495 / 19.5 Overall Body Height (mm/in) 495 / 19.5 495 / 19.5 Overall Body Height (mm/in) 140 / 5.5 140 / 5.5 Net Weight (kg/lb) 7.4 / 16.3 8.3 / 18.3 CARTON DIMENSIONS & WEIGHT 802 / 31.6 802 / 31.6 Overall Body Height (mm/in) 802 / 31.6 9.3 / 20.5 <td>Safety</td> <td>Thermal Overload Cut-off</td> <td>Thermal Overload Cut-off</td>	Safety	Thermal Overload Cut-off	Thermal Overload Cut-off
Number of Filters 3 3 Charcoal Filter 1 2 Recirculating Yes Yes Air Flow (m3/hr) 250 380 Noise Level - High/Low (db) 56 / 52 65 / 58 Cable Included Yes Yes Plug Included No No Approvals CE, SASO CE, SASO Color* Stainless Steel(S), Silver(V), White(W) Silver(V), White(W) FLUEING Duct Diameter (mm/in) 120 / 4.7 120 / 4.7 Duct Position Rear and Top Rear and Top UNIT DIMENSIONS & WEIGHT Overall Width (mm/in) 758 / 29.8 758/29.8 Overall Body Height (mm/in) 495 / 19.5 495 / 19.5 Overall Body Height (mm/in) 140 / 5.5 140 / 5.5 Net Weight (kg/lb) 7.4 / 16.3 8.3 / 18.3 CARTON DIMENSIONS & WEIGHT 802 / 31.6 802 / 31.6 Overall Depth (mm/in) 802 / 31.6 802 / 31.6 Overall Body Height (mm/in) 540 / 21.3 540	Lights	2 x 40W Incandescent	2 x 40W Incandescent
Charcoal Filter 1 2 Recirculating Yes Yes Air Flow (m3/hr) 250 380 Noise Level - High/Low (db) 56 / 52 65 / 58 Cable Included Yes Yes Plug Included No No Approvals CE, SASO CE, SASO Color* Stainless Steel(S), Silver(V), White(W) Silver(V), White(W) FLUEING Duct Diameter (mm/in) 120 / 4.7 120 / 4.7 Duct Position Rear and Top Rear and Top UNIT DIMENSIONS & WEIGHT Overall Width (mm/in) 758 / 29.8 758/29.8 Overall Depth (mm/in) 495 / 19.5 495 / 19.5 Overall Body Height (mm/in) 140 / 5.5 140 / 5.5 Net Weight (kg/lb) 7.4 / 16.3 8.3 / 18.3 CARTON DIMENSIONS & WEIGHT Overall Depth (mm/in) 802 / 31.6 802 / 31.6 Overall Body Height (mm/in) 540 / 21.3 540 / 21.3 Overall Body Height (mm/in) 176 / 6.9 176 / 6.9	Filters	5 layer cassette filters	5 layer cassette filters
Recirculating Yes Yes Air Flow (m3/hr) 250 380 Noise Level - High/Low (db) 56 / 52 65 / 58 Cable Included Yes Yes Plug Included No No Approvals CE, SASO CE, SASO Color* Stainless Steel(S), Silver(V), White(W) Silver(V), White(W) FLUEING Duct Diameter (mm/in) 120 / 4.7 120 / 4.7 Duct Position Rear and Top Rear and Top UNIT DIMENSIONS & WEIGHT Verall Width (mm/in) 758 / 29.8 758/29.8 Overall Depth (mm/in) 495 / 19.5 495 / 19.5 Overall Body Height (mm/in) 140 / 5.5 140 / 5.5 Net Weight (kg/lb) 7.4 / 16.3 8.3 / 18.3 CARTON DIMENSIONS & WEIGHT Verall Width (mm/in) 802 / 31.6 802 / 31.6 Overall Depth (mm/in) 540 / 21.3 540 / 21.3 9.3 / 20.5 Overall Body Height (mm/in) 176 / 6.9 176 / 6.9 9.3 / 20.5	Number of Filters	3	3
Air Flow (m3/hr) 250 380 Noise Level - High/Low (db) 56 / 52 65 / 58 Cable Included Yes Yes Plug Included No No Approvals CE, SASO CE, SASO Color* Stainless Steel(S), Silver(V), White(W) Silver(V), White(W) FLUEING Duct Diameter (mm/in) 120 / 4.7 120 / 4.7 Duct Position Rear and Top Rear and Top UNIT DIMENSIONS & WEIGHT Overall Width (mm/in) 758 / 29.8 758 / 29.8 Overall Body Height (mm/in) 495 / 19.5 495 / 19.5 Overall Body (kg/lb) 7.4 / 16.3 8.3 / 18.3 CARTON DIMENSIONS & WEIGHT Overall Width (mm/in) 802 / 31.6 802 / 31.6 Overall Body Height (mm/in) 540 / 21.3 540 / 21.3 Overall Body Height (mm/in) 176 / 6.9 176 / 6.9 Gross Weight (kg/lb) 8.4 / 18.5 9.3 / 20.5	Charcoal Filter	1	2
Noise Level - High/Low (db) 56 / 52 65 / 58 Cable Included Yes Yes Plug Included No No Approvals CE, SASO CE, SASO Color* Stainless Steel(S), Silver(V), White(W) Silver(V), White(W) FLUEING Duct Diameter (mm/in) 120 / 4.7 120 / 4.7 Duct Position Rear and Top Rear and Top UNIT DIMENSIONS & WEIGHT Overall Width (mm/in) 758 / 29.8 758/29.8 Overall Body Height (mm/in) 495 / 19.5 495 / 19.5 Overall Body Height (mm/in) 140 / 5.5 140 / 5.5 Net Weight (kg/lb) 7.4 / 16.3 8.3 / 18.3 CARTON DIMENSIONS & WEIGHT Overall Width (mm/in) 802 / 31.6 802 / 31.6 Overall Depth (mm/in) 540 / 21.3 540 / 21.3 Overall Body Height (mm/in) 176 / 6.9 176 / 6.9 Gross Weight (kg/lb) 8.4 / 18.5 9.3 / 20.5	Recirculating	Yes	Yes
Cable Included Yes Yes Plug Included No No Approvals CE, SASO CE, SASO Color* Stainless Steel(S), Silver(V), White(W) Silver(V), White(W) FLUEING Duct Diameter (mm/in) 120 / 4.7 120 / 4.7 Duct Position Rear and Top Rear and Top UNIT DIMENSIONS & WEIGHT Overall Width (mm/in) 758 / 29.8 758/29.8 Overall Depth (mm/in) 495 / 19.5 495 / 19.5 Overall Body Height (mm/in) 140 / 5.5 140 / 5.5 Net Weight (kg/lb) 7.4 / 16.3 8.3 / 18.3 CARTON DIMENSIONS & WEIGHT Overall Width (mm/in) 802 / 31.6 802 / 31.6 Overall Depth (mm/in) 540 / 21.3 540 / 21.3 Overall Body Height (mm/in) 176 / 6.9 176 / 6.9 Gross Weight (kg/lb) 8.4 / 18.5 9.3 / 20.5	Air Flow (m3/hr)	250	380
Plug Included No No Approvals CE, SASO CE, SASO Color* Stainless Steel(S), Silver(V), White(W) Stainless Steel(S), Silver(V), White(W) FLUEING Duct Diameter (mm/in) 120 / 4.7 120 / 4.7 Duct Position Rear and Top Rear and Top UNIT DIMENSIONS & WEIGHT Overall Width (mm/in) 758 / 29.8 758/29.8 Overall Depth (mm/in) 495 / 19.5 495 / 19.5 Overall Body Height (mm/in) 140 / 5.5 140 / 5.5 Net Weight (kg/lb) 7.4 / 16.3 8.3 / 18.3 CARTON DIMENSIONS & WEIGHT Verall Width (mm/in) 802 / 31.6 802 / 31.6 Overall Depth (mm/in) 540 / 21.3 540 / 21.3 0 / 21.3 Overall Body Height (mm/in) 176 / 6.9 176 / 6.9 9.3 / 20.5	Noise Level - High/Low (db)	56 / 52	65 / 58
Approvals CE, SASO CE, SASO Color* Stainless Steel(S), Silver(V), White(W) Stainless Steel(S), Silver(V), White(W) FLUEING Duct Diameter (mm/in) 120 / 4.7 120 / 4.7 Duct Position Rear and Top Rear and Top UNIT DIMENSIONS & WEIGHT Overall Width (mm/in) 758 / 29.8 758/29.8 Overall Body Height (mm/in) 495 / 19.5 495 / 19.5 Overall Body Height (mm/in) 140 / 5.5 140 / 5.5 Net Weight (kg/lb) 7.4 / 16.3 8.3 / 18.3 CARTON DIMENSIONS & WEIGHT Verall Width (mm/in) 802 / 31.6 Overall Depth (mm/in) 540 / 21.3 540 / 21.3 Overall Body Height (mm/in) 176 / 6.9 176 / 6.9 Gross Weight (kg/lb) 8.4 / 18.5 9.3 / 20.5	Cable Included	Yes	Yes
Color* Stainless Steel(S), Silver(V), White(W) Stainless Steel(S), Silver(V), White(W) FLUEING Duct Diameter (mm/in) 120 / 4.7 120 / 4.7 Duct Position Rear and Top Rear and Top UNIT DIMENSIONS & WEIGHT Overall Width (mm/in) 758 / 29.8 758/29.8 Overall Depth (mm/in) 495 / 19.5 495 / 19.5 Overall Body Height (mm/in) 140 / 5.5 140 / 5.5 Net Weight (kg/lb) 7.4 / 16.3 8.3 / 18.3 CARTON DIMENSIONS & WEIGHT Verall Width (mm/in) 802 / 31.6 Overall Depth (mm/in) 540 / 21.3 540 / 21.3 Overall Body Height (mm/in) 176 / 6.9 176 / 6.9 Gross Weight (kg/lb) 8.4 / 18.5 9.3 / 20.5	Plug Included	No	No
FLUEING Silver(V), White(W) Silver(V), White(W) Duct Diameter (mm/in) 120 / 4.7 120 / 4.7 Duct Position Rear and Top Rear and Top UNIT DIMENSIONS & WEIGHT Overall Width (mm/in) 758 / 29.8 758/29.8 Overall Depth (mm/in) 495 / 19.5 495 / 19.5 Overall Body Height (mm/in) 140 / 5.5 140 / 5.5 Net Weight (kg/lb) 7.4 / 16.3 8.3 / 18.3 CARTON DIMENSIONS & WEIGHT Overall Width (mm/in) 802 / 31.6 802 / 31.6 Overall Depth (mm/in) 540 / 21.3 540 / 21.3 Overall Body Height (mm/in) 176 / 6.9 176 / 6.9 Gross Weight (kg/lb) 8.4 / 18.5 9.3 / 20.5	Approvals	CE, SASO	CE, SASO
FLUEING Duct Diameter (mm/in) 120 / 4.7 120 / 4.7 Duct Position Rear and Top Rear and Top UNIT DIMENSIONS & WEIGHT Overall Width (mm/in) 758 / 29.8 758/29.8 Overall Depth (mm/in) 495 / 19.5 495 / 19.5 Overall Body Height (mm/in) 140 / 5.5 140 / 5.5 Net Weight (kg/lb) 7.4 / 16.3 8.3 / 18.3 CARTON DIMENSIONS & WEIGHT Overall Width (mm/in) 802 / 31.6 802 / 31.6 Overall Depth (mm/in) 540 / 21.3 540 / 21.3 Overall Body Height (mm/in) 176 / 6.9 176 / 6.9 Gross Weight (kg/lb) 8.4 / 18.5 9.3 / 20.5	Color*	Stainless Steel(S),	Stainless Steel(S),
Duct Diameter (mm/in) 120 / 4.7 120 / 4.7 Duct Position Rear and Top Rear and Top UNIT DIMENSIONS & WEIGHT Overall Width (mm/in) 758 / 29.8 758/29.8 Overall Depth (mm/in) 495 / 19.5 495 / 19.5 Overall Body Height (mm/in) 140 / 5.5 140 / 5.5 Net Weight (kg/lb) 7.4 / 16.3 8.3 / 18.3 CARTON DIMENSIONS & WEIGHT Overall Width (mm/in) 802 / 31.6 802 / 31.6 Overall Depth (mm/in) 540 / 21.3 540 / 21.3 Overall Body Height (mm/in) 176 / 6.9 176 / 6.9 Gross Weight (kg/lb) 8.4 / 18.5 9.3 / 20.5		Silver(V), White(W)	Silver(V), White(W)
Duct Position Rear and Top Rear and Top UNIT DIMENSIONS & WEIGHT 758 / 29.8 758 / 29.8 Overall Width (mm/in) 495 / 19.5 495 / 19.5 Overall Body Height (mm/in) 140 / 5.5 140 / 5.5 Net Weight (kg/lb) 7.4 / 16.3 8.3 / 18.3 CARTON DIMENSIONS & WEIGHT Verall Width (mm/in) 802 / 31.6 Overall Depth (mm/in) 540 / 21.3 540 / 21.3 Overall Body Height (mm/in) 176 / 6.9 176 / 6.9 Gross Weight (kg/lb) 8.4 / 18.5 9.3 / 20.5	FLUEING		
UNIT DIMENSIONS & WEIGHT Overall Width (mm/in) 758 / 29.8 758/29.8 Overall Depth (mm/in) 495 / 19.5 495 / 19.5 Overall Body Height (mm/in) 140 / 5.5 140 / 5.5 Net Weight (kg/lb) 7.4 / 16.3 8.3 / 18.3 CARTON DIMENSIONS & WEIGHT Overall Width (mm/in) 802 / 31.6 802 / 31.6 Overall Depth (mm/in) 540 / 21.3 540 / 21.3 Overall Body Height (mm/in) 176 / 6.9 176 / 6.9 Gross Weight (kg/lb) 8.4 / 18.5 9.3 / 20.5	Duct Diameter (mm/in)	120 / 4.7	120 / 4.7
Overall Width (mm/in) 758 / 29.8 758/29.8 Overall Depth (mm/in) 495 / 19.5 495 / 19.5 Overall Body Height (mm/in) 140 / 5.5 140 / 5.5 Net Weight (kg/lb) 7.4 / 16.3 8.3 / 18.3 CARTON DIMENSIONS & WEIGHT Overall Width (mm/in) 802 / 31.6 802 / 31.6 Overall Depth (mm/in) 540 / 21.3 540 / 21.3 Overall Body Height (mm/in) 176 / 6.9 176 / 6.9 Gross Weight (kg/lb) 8.4 / 18.5 9.3 / 20.5	Duct Position	Rear and Top	Rear and Top
Overall Depth (mm/in) 495 / 19.5 495 / 19.5 Overall Body Height (mm/in) 140 / 5.5 140 / 5.5 Net Weight (kg/lb) 7.4 / 16.3 8.3 / 18.3 CARTON DIMENSIONS & WEIGHT Overall Width (mm/in) 802 / 31.6 802 / 31.6 Overall Depth (mm/in) 540 / 21.3 540 / 21.3 Overall Body Height (mm/in) 176 / 6.9 176 / 6.9 Gross Weight (kg/lb) 8.4 / 18.5 9.3 / 20.5	UNIT DIMENSIONS & WEIGHT	•	·
Overall Body Height (mm/in) 140 / 5.5 140 / 5.5 Net Weight (kg/lb) 7.4 / 16.3 8.3 / 18.3 CARTON DIMENSIONS & WEIGHT Overall Width (mm/in) 802 / 31.6 802 / 31.6 Overall Depth (mm/in) 540 / 21.3 540 / 21.3 Overall Body Height (mm/in) 176 / 6.9 176 / 6.9 Gross Weight (kg/lb) 8.4 / 18.5 9.3 / 20.5	Overall Width (mm/in)	758 / 29.8	758/29.8
Net Weight (kg/lb) 7.4 / 16.3 8.3 / 18.3 CARTON DIMENSIONS & WEIGHT Overall Width (mm/in) 802 / 31.6 802 / 31.6 Overall Depth (mm/in) 540 / 21.3 540 / 21.3 Overall Body Height (mm/in) 176 / 6.9 176 / 6.9 Gross Weight (kg/lb) 8.4 / 18.5 9.3 / 20.5	Overall Depth (mm/in)	495 / 19.5	495 / 19.5
CARTON DIMENSIONS & WEIGHT Overall Width (mm/in) 802 / 31.6 802 / 31.6 Overall Depth (mm/in) 540 / 21.3 540 / 21.3 Overall Body Height (mm/in) 176 / 6.9 176 / 6.9 Gross Weight (kg/lb) 8.4 / 18.5 9.3 / 20.5	Overall Body Height (mm/in)	140 / 5.5	140 / 5.5
Overall Width (mm/in) 802 / 31.6 802 / 31.6 Overall Depth (mm/in) 540 / 21.3 540 / 21.3 Overall Body Height (mm/in) 176 / 6.9 176 / 6.9 Gross Weight (kg/lb) 8.4 / 18.5 9.3 / 20.5	, , ,	7.4 / 16.3	8.3 / 18.3
Overall Depth (mm/in) 540 / 21.3 540 / 21.3 Overall Body Height (mm/in) 176 / 6.9 176 / 6.9 Gross Weight (kg/lb) 8.4 / 18.5 9.3 / 20.5	CARTON DIMENSIONS & WEIGHT		
Overall Body Height (mm/in) 176 / 6.9 176 / 6.9 Gross Weight (kg/lb) 8.4 / 18.5 9.3 / 20.5	Overall Width (mm/in)	802 / 31.6	802 / 31.6
Overall Body Height (mm/in) 176 / 6.9 176 / 6.9 Gross Weight (kg/lb) 8.4 / 18.5 9.3 / 20.5	Overall Depth (mm/in)	540 / 21.3	540 / 21.3
Gross Weight (kg/lb) 8.4 / 18.5 9.3 / 20.5	•	176 / 6.9	176 / 6.9
	, , ,	8.4 / 18.5	9.3 / 20.5



Microwave

30 Liter **Combination Grill** Digital Clock and Push Button Controls Stainless Steel Door and Silver Cabinet 5 Power Levels **Auto Weight Defrost Express Cooking Pre-Set Function** Turntable Oven Light Safety Lock



The 30-liter GMT530K2HPM has a digital clock and push button controls and 5 power levels for microwaving your meals. The combination grill function alternately grills and microwaves your food to give it a grilled look and taste. Auto weight defrost automatically calculates the defrost time for you based on the weight entered. Express cooking

gives you high power cooking at the touch of a button for a certain number of seconds or minutes.

You can have peace of mind preparing your food in a Gibson microwave!

ISO 9001 CERTIFIED FACILITY

Gibson International Company 10200 David Taylor Drive Charlotte, NC 28262 U.S.A. www.gibson-intl.com

Design and specifications are subject to change without notice. Specification sheet colors may vary depending on equipment.

Gibson is a registered trademark © Electrolux Home Products, Inc. 2012 G12MW-GMT530K2HPM-A

MODELS	GMT530K2HPM
Voltage, Hertz	220-240, 50
Capacity (L/cu ft)	30 / 1.0
SYSTEM FEATURES	
Power Levels	5
Controls	Push Buttons
Top Grill Configuration for Grill Model	Yes
Output Wattage / Micro	900
Input Wattage / Micro	1450
Output Wattage / Grill	1000
Approvals	CE / RoHS
Door and Control Panel Color	Stainless Steel
Cabinet Color	Silver
Interior Color	Gray
UNIT DIMENSIONS & WEIGHT	-
Height (mm/in)	335 / 13.1
Width (mm/in)	520 / 20.4
Depth (mm/in)	435 / 17.1
Net Weight (kg/lb)	17.2 / 37.9
CARTON DIMENSIONS & WEIGHT	
Height (mm/in)	383 / 15
Width (mm/in)	591 / 23.2
Depth (mm/in)	473 / 18.6
Gross Weight (kg/lb)	19 / 41.9
Container Loading (20'/40'/40'HC)	285 / 595 / 695
20.1.a.i.o. 20aa.i.g (207 107 10110)	2007 070



Dishwashers





12 Place Settings 'A+' Energy Rating **Freestanding Electronic Controls 6 Wash Programs (Intensive,** Normal, Economy, 60-Minute **Express, Rapid and Soak) Half Load Option 24-Hour Delay Start Timer Time Remaining Display Automatic Detergent Dispenser Rinse Aid Dispenser Water Softener Dispenser Safety Door Lock Stainless Steel Interior Adjustable Upper Rack 2 Spray Arms Removable Bottom Filtering Foldable Plate Holder Grids Anti-Flood Device**

Stainless Steel or White Color

ISO 9001 & 14001 CERTIFIED FACILITY

Gibson International Company 10200 David Taylor Drive Charlotte, NC 28262 U.S.A. www.gibson-intl.com

Design and specifications are subject to change without notice. Specification sheet colors may vary depending on equipment.

Gibson is a registered trademark © Electrolux Home Products, Inc. 2013 G13DW-GDFC12FGC+-A





Gibson freestanding dishwasher model GDFC12JFCWD and GDFC12JFCSD can conveniently wash 12 place settings of your dinnerware with one of six wash programs. The half load option is perfect for washing six or fewer place settings.

The delay start timer allows you to start the wash cycle within a 24-hour period. You can monitor the time remaining until the cycle ends with the time remaining display.



This model is available in stainless steel or white and has earned an 'A+' Energy Rating, which will save you money as well as save the environment.

You can have peace of mind knowing that your dishes are being cleaned thoroughly and safely in a Gibson dishwasher!

MODEL	GDFC12FGC*D
Voltage, Hertz	220-240, 60
SYSTEM FEATURES	
Type	Freestanding
Control Method	Electronic Control
Interior Tub Material	Stainless Steel
Spray Arms	2
Heating Element (watts)	1800
Energy / Cleaning / Drying Efficiency	A+/A/A
Annual Energy Consumption**	291 kWh
Annual Water Consumption***	3360 L
Plug Type	British
Approvals	CE
Color*	White (W), Stainless Steel (S)
UNIT DIMENSIONS & WEIGHT	
Height (mm/in)	845 / 33.3
Width (mm/in)	598 / 23.5
Depth (mm/in)	600 / 23.6
Net Weight (kg/lb)	45 / 99.2
CARTON DIMENSIONS & WEIGHT	
Height (mm/in)	889 / 35
Width (mm/in)	625 / 24.6
Depth (mm/in)	635 / 25
Gross Weight (kg/lb)	50 / 110.2
Container Loading (20'/40'/40'HC)	48 / 108 / 162
** Annual Energy Consumption is based or cold fill and low power modes.	n 280 standard wash cycles with

*** Annual Water Consumption is based on 280 standard wash cycles.



12 Place Settings 'A+' Energy Rating Freestanding **Electronic Controls** 6 Wash Programs (Intensive, Normal, Economy, 60-Minute Express, Rapid and Soak) Half Load Option 24-Hour Delay Start Timer Time Remaining Display **Automatic Detergent Dispenser** Rinse Aid Dispenser Water Softener Dispenser Safety Door Lock Stainless Steel Interior Adjustable Upper Rack 2 Spray Arms Removable Bottom Filtering Foldable Plate Holder Grids **Anti-Flood Device** Stainless Steel or White Color

ISO 9001 & 14001 CERTIFIED FACILITY

Gibson International Company 10200 David Taylor Drive Charlotte, NC 28262 U.S.A. www.gibson-intl.com

Design and specifications are subject to change without notice. Specification sheet colors may vary depending on equipment.

Gibson is a registered trademark © Electrolux Home Products, Inc. 2012 G12DW-GDFC12JFC+-A





Gibson freestanding dishwasher model GDFC12JFC can conveniently wash 12 place settings of your dinnerware with one of six wash programs. The half load option is perfect for washing six or fewer place settings.

The delay start timer allows you to start the wash cycle within a 24-hour period. You can monitor the time remaining until the cycle ends with the time remaining display.

This model is available in stainless steel or white and has earned an 'A+' Energy Rating, which will save you money as well as save the environment.

You can have peace of mind knowing that your dishes are being cleaned thoroughly and safely in a Gibson dishwasher!

MODELS WITH SCHUKO PLUG	GDFC12JFC*D
MODELS WITH BRITISH PLUG	GDFC12JGC*D
Voltage, Hertz	220-240, 50/60
SYSTEM FEATURES	
Туре	Freestanding
Control Method	Electronic Control
Interior Tub Material	Stainless Steel
Spray Arms	2
Heating Element (watts)	1800
Energy / Cleaning / Drying Efficiency	A+/A/A
Annual Energy Consumption**	291 kWh
Annual Water Consumption+	3360 L
Plug Type	British/Schuko
Approvals	CE / RoHS
Color*	White (W)
	Stainless Steel (S)
UNIT DIMENSIONS & WEIGHT	
Height (mm/in)	845 / 33.3
Width (mm/in)	598 / 23.5
Depth (mm/in)	600 / 23.6
Net Weight (kg/lb)	45 / 99.2
CARTON DIMENSIONS & WEIGHT	
Height (mm/in)	889 / 35
Width (mm/in)	625 / 24.6
Depth (mm/in)	635 / 25
Gross Weight (kg/lb)	50 / 110.2
Container Loading (20'/40'/40'HC)	48 / 108 / 162

^{**} Annual Water Consumption is based on 280 standard wash cycles

⁺ Annual Energy Consumption is based on 280 standard wash cycles with cold fill and low power modes.



12 Place Settings 'A+' Energy Rating Freestanding **Electronic Controls** 6 Wash Programs (Intensive, Normal, Economy, 60-Minute Express, Rapid and Light/Glass) 3, 6, 9 or 12-Hour Delay Start Timer **Automatic Detergent Dispenser** Rinse Aid Dispenser Water Softener Dispenser Stainless Steel Interior Adjustable Upper Rack 2 Spray Arms Removable Bottom Filtering Foldable Plate Holder Grids **Anti-Flood Device** Stainless Steel or White Color



Gibson International Company 10200 David Taylor Drive Charlotte, NC 28262 U.S.A. www.gibson-intl.com

Design and specifications are subject to change without notice. Specification sheet colors may vary depending on equipment.

Gibson is a registered trademark © Electrolux Home Products, Inc. 2012 G12DW-GDFE12JFC+-A





Gibson freestanding dishwasher model GDFE12JFC can conveniently wash 12 place settings of your dinnerware with one of six wash programs. The delay start timer allows you to start the wash cycle within 3, 6, 9 or 12 hours.

This model is available in stainless steel or white and has earned an 'A+' Energy Rating, which will save you money as well as save the environment.

The adjustable upper rack and foldable plate holder grids give you flexibility to load larger items in the dishwasher.

You can have peace of mind knowing that your dishes are being cleaned thoroughly and safely in a Gibson dishwasher!

MODELS WITH SCHUKO PLUG	GDFE12JFC*D
MODELS WITH BRITISH PLUG	GDFE12JGC*D
Voltage, Hertz	220-240, 50/60
SYSTEM FEATURES	
Type	Freestanding
Control Method	Electronic Control
Interior Tub Material	Stainless Steel
Spray Arms	2
Heating Element (watts)	1800
Energy / Cleaning / Drying Efficiency	A+/A/A
Annual Energy Consumption**	291 kWh
Annual Water Consumption+	3360 L
Plug Type	British/Schuko
Approvals	CE / RoHS
Color*	White (W)
	Stainless Steel (S)
UNIT DIMENSIONS & WEIGHT	
Height (mm/in)	845 / 33.3
Width (mm/in)	598 / 23.5
Depth (mm/in)	600 / 23.6
Net Weight (kg/lb)	45 / 99.2
CARTON DIMENSIONS & WEIGHT	
Height (mm/in)	889 / 35
Width (mm/in)	625 / 24.6
Depth (mm/in)	635 / 25
Gross Weight (kg/lb)	50 / 110.2
Container Loading (20'/40'/40'HC)	48 / 108 / 162
-	

^{**} Annual Water Consumption is based on 280 standard wash cycles

⁺ Annual Energy Consumption is based on 280 standard wash cycles with cold fill and low power modes.



Standard Features Available
on all Models:
Permanent Magnet Motor Type
Stainless Steel & Celcon Sink
Flange
Positive Seal Stopper
Removable Splash Guard
ABS Waste Elbow
Continuous Feed
Stainless Steel Turntable
Glass Filled Nylon Hopper
Corrosion Proof Glass Filled
Polyester Grinding Chamber
Permanently Lubricated, Sleeve
Type Bearings

Manual Reset Overload Protector



UXCA05JWPWA

½ HP Motor
 2600 RPM Motor Speed
 2.25 Amps
 Heavy Gauge Stainless Steel Grind Ring
 Stainless Steel Swivel Impellers
 CE / SASO Approved



UXCB05JWPWA

1/2 HP Motor
2600 RPM Motor Speed
2.25 Amps
Sound Insulator
Stainless Steel Grind Ring
Stainless Steel Swivel Impellers
CE / SASO Approved



UXDC07JWPWA

3/4 HP Motor 2700 RPM Motor Speed 3 Amps Sound Insulator Stainless Steel Grind Ring Cast Stainless Steel Swivel Impellers CE / SASO Approved



Design and specifications are subject to change without notice. Specification sheet colors may vary depending on equipment.

Gibson is a registered trademark © Electrolux Home Products, Inc. 2013 G13DS-UXCA05JWPWA+-A



UXED10JWPWA

1 HP Motor 2800 RPM Motor Speed 3.5 Amps Sound Insulator Stainless Steel Grind Ring Cast Stainless Steel Swivel Impellers CE Approved



MODELS	UXCA05JWPWA	UXCB05JWPWA
Voltage, Hertz	220-240, 50/60	220-240, 50/60
SYSTEM FEATURES		
Motor Horsepower (HP)	1/2	1/2
Motor Speed R.P.M.	2600	2600
Current (Amps)	2.25	2.25
Sound Insulator	No	Yes
Motor Type	Permanent Magnet	Permanent Magnet
Sink Flange	Stainless Steel & Celcon	Stainless Steel & Celcon
Stopper	Positive Seal	Positive Seal
Splash Guard	Removable	Removable
Waste Elbow	ABS	ABS
Feed	Continuous	Continuous
Grind Ring	Heavy Gauge SS	Stainless Steel
Swivel Impellers	Stainless Steel	Stainless Steel
Approvals	CE, SASO	CE, SASO
UNIT DIMENSIONS & WEIGH	IT	
Height (mm/in)	322 / 12.68	341 / 13.43
Height from Pipe (mm/in)	157 / 6.18	176 / 6.93
Width (mm/in)	132 / 5.2	176 / 6.93
Net Weight (kg/lb)	TBA	TBA
CARTON DIMENSIONS & WE	IGHT	
Height (mm/in)	363.1 / 14.30	381 / 15.0
Width (mm/in)	152.4 / 6.0	228.6 / 9.0
Depth (mm/in)	152.4 / 7.0	228.6 / 9.0
Gross Weight (kg/lb)	4.29 / 9.50	4.3 / 9.5
Pallet Loading	196	100
_		

UXDC07JWPWA MODELS **UXED10JWPWA** Voltage, Hertz 220-240, 50/60 220-240, 50/60 **SYSTEM FEATURES** Motor Horsepower (HP) 3/4 Motor Speed R.P.M. 2700 2800 Current (Amps) 3 3.5 Sound Insulator Yes Yes Motor Type Permanent Magnet Permanent Magnet Sink Flange Stainless Steel & Celcon Stainless Steel & Celcon Stopper Positive Seal Positive Seal Splash Guard Removable Removable Waste Elbow ABS ABS Continuous Continuous Feed **Grind Ring** Stainless Steel Stainless Steel Swivel Impellers Cast Stainless Steel Cast Stainless Steel Manual Reset **Approvals** CE, SASO CE **UNIT DIMENSIONS & WEIGHT** Height (mm/in) 368 / 14.5 409 / 16.10 184 / 7.24 Height from Pipe (mm/in) 184 / 7.24 Width (mm/in) 216 / 8.50 216 / 8.50 Net Weight (kg/lb) TBA TBA CARTON DIMENSIONS & WEIGHT Height (mm/in) 414 / 16.3 462 / 18.20 246 / 9.7 Width (mm/in) 246 / 9.70 Depth (mm/in) 246 / 7.0 246 / 9.70 Gross Weight (kg/lb) 5.82 / 12.83 6.735 / 14.85 **Pallet Loading** 100 100

ISO 9001 & 14001

Electrolux Major Appliances Intl 10200 David Taylor Drive Charlotte, NC 28262 U.S.A. www.gibson-intl.com

Design and specifications are subject to change without notice. Specification sheet colors may vary depending on equipment.

Gibson is a registered trademark © Electrolux Home Products, Inc. 2013

G1SDS-UXCA05JWPWA+-A



Gibson



Toll free No: 920 015 511, 800 124 0021 Alessa Industries Building, King Abdulaziz Street, P.O. Box 2091, Riyadh 11451, Kingdom of Saudi Arabia. Tel: +966 11 408 5511, Fax: +966 11 408 5522 www.alessa.com.sa